StanleyBlack&Decker





ONE TOOL COMPANY 2020

PROFESSIONAL POWER TOOLS



About **DEWALT**

Over 30 Years of experience

in engineering professional construction power tools at our in-house facility in Idstein, Germany.

Over 50 Years of experience

in designing and manufacturing world class drilling solutions for the construction industry at our in-house facility in Buchlberg, Germany.

- Simulation software developed in partnership with the automotive industry
- Industry leading application-based testing facilities
- Cutting edge drilling accessories manufacture
- Award winning design

In-house design and manufacture ensures that the quality of DEWALT drilling solutions exceeds the requirements of the most demanding professional applications.



In 2007 **DEWALT** set itself the challenge of creating the most comprehensive system of the safest, highest performing professional construction tools in the world. This is the Perform & Protect system, made up of products that meet strict criteria in one or more of the following core safety-focused areas; Vibration; Control; Dust.



Unique and innovative torque control features



Up to 50% lower vibration



Industry-leading dust extraction solutions

system continues to deliver new benchmarks in tool 10 Years later, the performance to construction industry across the globe.

INTELLIGENT SAFETY

Bind-up situations can occur when drilling, cutting, or grinding. These

sudden torque reactions, when the tool body rotates, can potentially damage the tool or injure the user.

The Perform & Protect shield for CONTROL shows which products have additional features to help in those critical bind-up situations.

The two different systems are: Anti Rotation System for Rotary Hammers Electronic Clutch for drills and grinders.



Why **DEWALT**?

COMPLETE PROFESSIONAL QUALITY PRODUCT RANGE

DEWALT is a full range power tool and accessories supplier for the building contractor and professional tradesman.

END USER RESEARCH

On average we speak to 20,000 users every year as part of the product development

A comprehensive understanding of the real applications that our users perform. enables us to generate product features that are a genuine benefit to our users.

INNOVATIVE PRODUCTS

To support our users and drive our industry forward. **DEWALT** consistently develops truly innovative products across multiple categories.

This technical strength is regularly recognised by international awards.

USER LOYALTY

The cast-iron **DEWALT** guarantee and premium service network ensure that our users have faith in the quality of our products.

DEWALT is heavily involved in end-user events across the World, building our brand reputation, and generating huge excitement for our diverse product portfolio, which drives best in class repeat demand from our customers.



MINIMUM VIBRATION, **MAXIMUM PRODUCTIVITY**

Vibration exposure can cause a range of conditions collectively known as hand-arm vibration syndrome (HAVS). Other conditions include carpal tunnel syndrome and vibration white finger.

When the Perform & Protect shield is awarded for Vibration, it is guaranteed

the Tri-Axial vibration levels have been reduced, increasing usage time without reducing performance.

Three different anti-vibration systems are: **Active Vibration Control**

Floating back handle


Counter Balance System



SAFETY MADE CLEARER

Airborne dust inhalation can lead to a number of long-term health conditions such as silicosis and chronic obstructive pulmonary disease (COPD). When the Perform & Protect shield is awarded for DUST, it is guaranteed the potential of inhaling dust is reduced to give a cleaner and safer working environment.





DCF680G2

7.2V, Screwdriver





- Powerful 7.2V Screwdriver for screwdriving applications · Gyroscopic operation coupled with variable speed up to
- 430rpm allows for the greatest levels of control
- Two position handle offers best ergonomic solution to suit user and application.

	Specifications
Voltage	7.2V
Battery Chemistry	Li-lon
Battery Capacity	1.5 Ah
Chuck Size	6.35 mm Hex
Max. Torque	4 Nm
No Load Speed	0-430 rpm
Weight	0.5 kg
Length x Height	378 x 80 mm

DCF008

8V Li-Ion Screwdriver



- . Pivot switch with reverse included.
- · 3 position handle, provides variety when working.
- 22 torque positions and 1 for drilling.
- LED light that facilitates work in places with poor lighting
- . Coupling chuck that increases user productivity.
- 2 speeds for drilling and screwing as necessary.

Specifications	
Voltage	8V
Battery Type	Li-lon
Battery Capacity	1.5Ah
Revolutions per min.	180/600/min
Max torque	10Nm
Max torque	8Nm
Weight	0.65 kg
Length x Height	340x60/280x170mm

DCF610D2

10.8V, 6.35mm, Screwdriver





- · 15 Position adjustable torque control for consistent screwdriving into a variety of materials with different screw sizes
- Ergonomic handle and rubber overmold to provide ultimate end user comfort
- Compact body enables operation in confined spaces and repetitive use with minimal fatigue

Specifications	
Voltage	10.8V
Battery Type	Li-lon
Battery Capacity	2.0 Ah
No load speed	0-1050 rpm
Tool holder	6.35mm
Max Torque	8 Nm
Weight	0.76 kg
Length x Height	158 x 190 mm

* 2 Batteries

DCF601D2

12V, 6.35mm Brushless Screwdriver





- . 36mm shorter than the previous generation, allowing to get into even tighter spaces
- · Light weight and compact for fatigue-free portability
- · Halo light ring for increased visbility of dark workspaces and recessed screw heads
- · Adjustable clutch with sixteen torque positions

Specifications	
Voltage	12V
Battery Type	Li-lon
Max. Torque	8 Nm
Torque Setting	16
No load speed	0-1100 rpm
Tool Holder	6.35 mm
Weight (Without battery pack)	0.68 kg

* 2 Batteries

DCD710D2

10.8V, 10mm, Compact Drill Driver



- 10.8V Max XR Li-lon compact drill driver featuring XR 2.0Ah Li-lon battery technology
 15 Position adjustable torque control for consistent
- screw driving into a variety of materials

 Parabolic switch profile allowing for greater control over speed of application

Specifications		
Voltage	10.8V	
Battery Capacity	2.0 Ah	
Max. Torque (Soft / Hard)	15 / 24 Nm	
No Load Speed	0-400/1500 rpm	
Chuck Capacity	1-10 mm	
Drilling Capacity [Wood / Metal]	20 / 10 mm	
Weight	1.1 kg	
Length x Height	185 x 195 mm	

DCT410D1

10.8V, Inspection Camera

· Removable wireless screen for ease of viewing Photo and video capturing on SD card to help with

· 3x zoom capability for better visibility

· Hook and magnet accessories included to aid in retrieval

* 2 Batteries

DCD716D2

10.8V, 10mm, Hammer Drill Driver



- 15 Position adjustable torque for consistent screwdriving
- 10mm single sleeve chuck and spindle lock for quick & easy bit change with one hand
- · LED for improved visibility

* 2 Batteries

· Electronic motor brake for added control.

opecilications		
Voltage	10.8V	
Battery Capacity	2.0 Ah	
Max. Torque (Soft/Hard)	16 / 30 Nm	
No Load Speed	0-400/1500 rpm	
Beats per Minute	0-6000/22500 bpm	
Chuck Capacity	1-10 mm	
Drilling Capacity [Wood/Metal/Masonry]	20/10/6 mm	
Weight	1.18 kg	
Length x Height	200 x 210 mm	

* 2 Batteries

DCF815D2

10.8V, 6.35mm, Impact Driver





- · Compact body enables operation in confined spaces & repetitive use with minimal fatigue.
- Parabolic switch profile allowing for greater speed control. • 3 LED 'Halo' ring provides maximum illumination to work.
- Aluminium front housing provides greater heat dispersion increasing motor life.
- **Specifications**

vortage	10.87
Battery Capacity	2.0 Ah
Tool Holder	1/4" (6.35 mm)
Max. Torque	107 Nm
No Load Speed	0-2450 rpm
Impacts per Minute	0-3400 ipm
Max. Bolt Diameter	M10
Weight	1.0 kg
Length x Height	158 x 195 mm

* 2 Batteries

DCD700C2A

10.8V, 10mm, Compact Drill Driver with 109 pcs accessories set





Accessory Set

- Compact & light weight design for easy handling. • 15 position adjustable torque control for consistent
- screwdriving.
- 10 mm single sleeve keyless chuck with automatic spindle lock for efficient & safe use.
- LED Light for improved visibility.

ZZB Zigitt for improvou violonity.		
Specifications		
Voltage	10.8V	
Battery Capacity	1.3 Ah	
Max. Torque (Soft / Hard)	15 / 24 Nm	
No Load Speed	0-400/1500 rpm	
Chuck Capacity	1-10 mm	
Drilling Capacity [Wood / Metal]	20 / 10 mm	
Weight	1.1 kg	
Length x Height	185 x 195 mm	
*Also available without accessory set as DCD700C2		

3.5" screen for increased visibility

Specifications	
Voltage	10.8V
Battery Capacity	2.0 Ah
Display Type/Dimension	LCD / 3.5"
Resolution	320 x 480 dpi
Zoom	3X
Data Storage	Micro SD Card
Cable Length	0.9m
Camera Head Dia	17 mm
Removable Screen	Yes (wireless)
Waterproof Cable	Yes (IP67)
Weight	1.0 kg
Length x Height	365 x 525 mm

DCF801D2

12V, Brushless Compact Impact Driver





- Efficient Brushless motor delivers high performance and extended tool life.
- · 33mm shorter than the previous generation
- · 3 electronic speeds controls
- 20% more runtime than the previous generation.
- 'Drop and Load' bit holder for one-handed operation.

Specifications	
Voltage	12V
Battery Type	Li-lon
No load speed	0-2850rpm
Precision Mode	0-950min-1
Max. Torque	163 Nm
Tool holder	6.35 mm
Power output	200 w
Weight	0.8kg

DCF902D2

12V, Brushless Compact Impact Wrench





- · Efficient Brushless motor delivers high performance and extended tool life
- . 'Precision Wrench' allows for the best control in delicate applications

Specifications	
Voltage	12V
Battery Chemistry	Li-lon
Battery Capacity	2Ah
No load speed	0-2850rpm
Max. Torque	163 Nm
Tool holder	3/8"(9.5 mm)
Weight	0.8kg
Length x Height	125 x 188 mm





DCD740C1

18V, 10mm, Right Angle Drill Driver



- 18V XR Li-lon compact right angle drill driver
- · Two speed settings with reverse switch
- High performance fan cooled motor for maximum power and durability
- All metal gearing & right angle transmission for efficient power transmission & longer tool life
- LED with delay for improved visibility
 Steel belt clip and tough magnetic bit holder ensures strong storage solutions



Specifications	
Voltage	18V
Battery Capacity	1.5 Ah
Torque	33/11 Nm
No Load Speed	0-650/2000 rpm
Chuck Capacity	1.0-10 mm
Drilling Capacity [Wood/Metal]	28/10 mm
Weight	1.75 kg
Length x Height	325 x 102 mm

* Bare Tool Also Available DCD740NT-XJ

DCD771S2

18V, 13mm, Compact Drill Driver

16 position adjustable forgue for consistent screw driving

· Two speed settings, variable & reverse switch for maximum

Specifications

into a variety of materials with different screw sizes

Intelligent trigger design for total control of application



DCD991NT

18V, Brushless 3-Speed Drill Driver



- 3-speed, high performance (0-2,000 RPM) all-metal transmission optimizes tool-to-task for fast application
- Heavy-duty 1/2" ratcheting nitro-carburized metal chuck with carbide inserts for superior bit gripping strength
- 3-Mode LED Spotlight Mode features 20 sec. shutoff function allowing for extended work time in dark or confined spaces

Specifications	
Voltage	18V
Battery Capacity	5 Ah
Max. Torque (Hard/Soft)	95/66 Nm
No Load Speed	0-450/1500 rpm
Chuck Capacity	1.5-13 mm
Drilling Capacity [Wood/Metal]	30/13 mm
Weight	1.65 kg
Length x Height	180 x 205 mm

* Bare tool

DCD778S2T

18V. Brushless Hammer Drill Driver



* 2 Ratteries



- · Ultra compact light weight allows use in confined spaces
- 14 position adjustable torque for consistent screwdriving
- · Bright white LED with delay feature for improved visibility
- Li-ion battery packs for superior insertion & removable with charge indicator

Specifications	
Voltage	18V
Battery Capacity	1.5 Ah
Max. Torque (Hard/Soft)	65/26 Nm
No Load Speed	0-500/1750 rpm
Beats Per Minute	0-8500/29750 bpm
Chuck Capacity	1.5-13 mm
Drilling Capacity [Wood/Metal/Masonry]	30/13/13 mm
Weight	1.55 kg
Length x Height	204 x 198 mm

DCD709S2T

18V Brushless Ultra-Compact Hammer Drill Drive



* 2 Batteries

Voltage

Battery Capacity

No load speed

Chuck Capacity

(Wood/Metal)

Weight

* 2 Batteries

Max Drilling Capacity

Max. Torque (Hard/Soft)



- · Hammer functionality enables users to complete masonry drilling applications
- Compact at only 6.9 in. front to back. Designed to fit in
- · LED foot light for superior visibility
- Variable-speed trigger allows for control and precision on delicate work surfaces

Specifications	
Voltage	18V
Battery Capacity	1.5 Ah
Max. Torque (Hard/Soft)	65/26 Nm
No Load Speed	0-450/1650 rpm
Beats Per Minute	0-28050 bpm
Chuck Capacity	1.5-13 mm
Drilling Capacity [Wood/Metal/Masonry]	30/13/13 mm
Weight	1.5 kg
Length x Height	175 x 198 mm

DCD777S2T

18V. 13mm, Brushless Drill Driver





- 13mm single sleeve chuck & spindle lock for quick & easy bit change with one hand
- Two speed settings, variable & reverse switch for maximum control
- · 15 position adjustable torque control for consistency.

Specifications		
Voltage	18V	
Battery Capacity	1.5 Ah	
Max. Torque (Hard/Soft)	65/26 Nm	
No Load Speed	0-500/1750 rpm	
Chuck Capacity	1.5-13 mm	
Drilling Capacity [Wood/Metal]	30/13 mm	
Weight	1.5 kg	
Length x Height	192 x 198 mm	

* 2 Batteries

DCD785M2

18V, 13mm, Hammer Drill Driver



18V

1.5 Ah

42/24 Nm

1.5-13 mm

30/13 mm

1.65 kg 219 X 191 mm

0-450/1500 rpm



- · Ultra compact, lightweight allows use in confined spaces
- 14 position adjustable torque for consistent screwdriving with different screw sizes

 Bright white LED with delay feature for improved visibility
- · Li-lon battery packs for superior insertion & removal with
- charge indicator

Specifications		
Voltage	18V	
Battery Capacity	4.0 Ah	
Max. Torque	60 Nm	
No Load Speed	0-600/2000 rpm	
Beat/Min.	0-10200/34000 bpm	
Chuck Capacity	1.5-13 mm	
Drilling Capacity [Wood/Metal /Masonry	y] 38/13/13 mm	
Weight	1.88 kg	
Length x Height	192 x 198mm	

* 2 Batteries

DCD996P2

18V. Brushless 3-Speed Hammer Drill Driver





- · Hammer drill driver featuring18V XR 5.0Ah Li-Ion battery technology.
- Tough 3 speed all metal transmission for increased runtime and longer tool life.
- Electronic Clutch with 11 position adjustable torque control for optimised precision when screwdriving.
- 13 mm ratcheting keyless chuck with automatic spindle lock for fast bit changes

Specifications	
Voltage	18V
Battery Capacity	5.0 Ah
Max. Torque (Hard/Soft)	95/66 Nm
No Load Speed	0-450/1300/2000 rpm
Beats Per Minute	0-8600/25500/38250 bpm
Chuck Capacity	1.5-13 mm
Drilling Capacity [Wood/Metal/N	Masonry] 55/15/16 mm
Weight	2.2 kg
Length x Height	213 x 208 mm

2 Batteries 4 * Bare Tool Available DCD996NT-XJ

DCD708S2T

18V, Brushless Ultra-compact Drill Driver





- · Ultra compact, lightweight allows use in confined spaces
- 14 position adjustable torque for consistent screwdriving with different screw sizes
- · Bright white LED with delay feature for improved visibility
- · Li-lon battery packs for superior insertion & removal with charge indicator

Specifications	
Voltage	18V
Battery Capacity	1.5 Ah
Max. Torque (Hard/Soft)	65/26 Nm
No Load Speed	0-450/1650 rpm
Chuck Capacity	1.5-13 mm
Drilling Capacity [Wood/Metal]	35/13 mm
Weight	1.45 kg
Length x Height	160 x 198 mm

* 2 Batteries

DCD776S2A

18V, 13mm, Hammer Drill Driver with 100 Pcs of acessories Set





- 18V XR Li-lon compact drill driver featuring XR 1.5 Ah Li-lon battery technology.
- 13mm single sleeve chuck & spindle lock for quick & easy bit change with one hand
- Two speed settings, variable & reverse switch for maximum control
- · 15 position adjustable torque control for consistency.

Specifications	
Voltage	18 V
Battery Capacity	1.5 Ah
No Load Speed	0-450/1500 rpm
Beat/Min.	0-7650/25500 bpm
Chuck Capacity	1.5-13 mm
Max. Torque	42 Nm
Drilling Cap Wood/Metal/ Masonry	25/13/13mm
Weight	1.34 kg

- * 2 Batteries
- * Also available without Accessory set (DCD776S2)

DCF809L2T

18V Brushless Ultra-Compact Impact Driver





- Brushless motor for efficient performance and runtime
- Only 5.1 in. in length to fit in tight spaces
- · Variable speed trigger allows for control and precision on delicate work surfaces
- 3 bright LEDs for dimly lit workspaces'

ομετιπταιποπο	
/oltage	18V
Battery Capacity	3.0 Ah
Max. Torque	190 Nm
No Load Speed	0-2800 rpm
mpacts Per Minute	0 - 3200 ipm
Max. Bolt Dia.	M12
Tool Holder	6.35 mm (1/4")
Weight	1.25 kg
_ength x Height	130 x 236 mm



DCF887D2

18V, 3 Speed Impact Driver





- · Application control is achieved through 3 motor speeds and torque settings including precision drive
- 3X LED "Halo" light ring offers excellent workpiece lighting
- Ah XR battery packs offer great runtime and compatibility.

Specifications	
Voltage	18V
Battery Capacity	5.0 Ah
Max. Torque	205 Nm
No Load Speed	0-1000/2800/3250 rpm
Impacts Per Minute	0 - 3800 ipm
Max. Bolt Dia.	M14
Tool Holder	6.35 mm (1/4")
Weight	1.52 kg
Length x Height	134 x 245 mm

- * 2 Batteries
- * Bare Tool Also Available DCF887NT-XJ

DCF899P2

18V, 1/2" Brushless Impact Wrench (High Torque)





- Bright white LED with delay feature for improved visibility and flashlight functionality
- · User preferred rubber XR grip and switch for greater application comfort and maximum control

Specifications	
Voltage	18V
Battery Capacity	5.0 Ah
Max. Torque	950 Nm
Breakaway Torque	1625 Nm
No Load Speed	0-400/1200/1900 rpm
Impacts Per Minute	0 - 2300 ipm
Max. Bolt Dia.	M22
Tool Holder	1/2" (13 mm)
Weight	3.22 kg
Length x Height	224 x 278 mm

- * 2 Batteries
- Bare Tool Also Available DCF899NT-XJ

DCH133M1

18V. 26mm. Brushless SDS+ Hammer





- 3 mode Combi Hammer with rotation stop mode
- · Solid performance and fast drilling speed in all key diameters as corded
- · Low vibration for prolonged trigger times
- Mechanical clutch for user and unit protection

•	
Voltage	18V
Battery Capacity	4.0 Ah
Tool Holder	SDS-Plus
Max. Impact Energy	2.8 J
Impact Energy (EPTA 05/2009)	2.6 J
No Load Speed	0-1500 rpm
Blows Per Minute	0-5500 bpm
Optimum Drilling Capacity [Concrete]	4-14 mm
Drilling Capacity [Concrete/Wood/Metal]	26/30/13 mm
Weight	2.9 kg

Specifications

* Bare tool also available DCH133NT-XJ * Recommended Accessory -: DT60302-QZ

Length x Height

Vibration Level

DCF620NT

18V Drywall Driver



DCF6201



- Screw length suitability 25-57mm Weight 0.36kg
- * To be ordered separately
 - . Balanced & ergonomic comparable to the corded
 - · Nose cone locks on securely and is easily removed while maintaining consistent screw depth
- LED light

Specifications		
Voltage	18V	
Battery Capacity	Bare	
Tool Holder	6.35 mm	
Max. Torque	5 - 30 Nm	
No Load Speed	0 - 4400 rpm	
Max. Screw Dia.	55 mm	
Weight.	1.7 kg	
Length x Height	380 x 233 mm	

* Bare tool

DCF897N

18V, 3/4" Brushless Impact Wrench (High Torque)



- . It features 3 speed select switch.
- . This cordless impact wrench targets many users
- · Up to 950Nm of max torque and 1625Nm of max breakaway torque
- · LED light with 20 second delay for increased visibility

Specifications	
Voltage	18V
Max. Torque	136/407/950 Nm
Breakaway Torque	1627 Nm
No Load Speed	0-400/1200/1900 rpm
Impacts Per Minute	0 - 2400 ipm
Max. Bolt Dia.	M24
Tool Holder	3/4" (19 mm)
Weight	3.26 kg
Length x Height	224 x 278 mm

*Bare tool

Voltage

No Load Speed

Collar Diameter

Length x Height

Weight

383 x 161 mm

14.5 m/s²

DCH263P2

18V. 28mm. SDS+Hammer



• SHOCKS - Active Vibration Control reduces vibration

Specifications

- · Retractable utility hook for convenient hanging · Factory-set clutch reduces sudden, high torque
- reactions if bit jams
- Dust Extractor Ready, Use with D25303DH.

18V Battery Chemistry Li-lon Single Impact Energy 3.0 J 0-1165 min- 1 No Load Impact Rate 0-4300 bpm Max. Core Drill Cap in Soft Brick 65 mm Max. Drill Capacity [Concrete/Wood/Metal] 28/30/13 mm

Vibration Level
Also Available as DCH263B/DCH263N
Recommended Accessory -: DT60302-07

DCF880M2

18V, Impact Wrench





- Ultra compact, light weight design allows for use in confined spaces
- Bright white LED ring with delay feature for improved visibility and flashlight functionality
- Intelligent trigger allowing total control over all applications.

Specifications	
Voltage	18V
Battery Capacity	4.0 Ah
Max. Torque	203 Nm
No Load Speed	0 - 2300 rpm
Impacts Per Minute	0 - 2700 ipm
Max. Bolt Dia.	M16
Tool Holder	1/2" (13 mm)
Weight	1.62 kg
Length x Height	147 x 240 mm

- * 2 Batteries
- * Bare Tool Also Available DCF880NT-XJ



DCF894P2

18V,1/2" Brushless Impact Wrench (Mid Torque)





- Includes the new Precision Wrench™ Control feature, which helps add more control when using the tool
- 3 mode settings to complete a variety of applications
- Variable speed trigger helps to provide speed control
- · LED light to help illuminate dimly lit areas

Specifications	
Voltage	18V
Battery Capacity	5.0 Ah
Max. Torque	447 Nm
Breakaway Torque	813Nm
No Load Speed	0-900/2000 rpm
Impacts Per Minute	0-3100 ipm
Max. Bolt Dia.	M18
Tool Holder	1/2" (13 mm)
Weight	2.12 kg
Length x Height	175 x 210 mm

* 2 Batteries

DCH253M2

18V, 24mm, 3 Mode SDS+Hammer



- · Ideal for drilling anchors and fixing holes into concrete, brick and masonry from 4mm to 24mm.
- · Rotation stop mode for light chiselling in plaster, tiles & render and impact stop mode for rotary only drilling in wood & metal.

Specifications		
Voltage	18V	
Battery Capacity	4.0 Ah	
Tool Holder	SDS-Plus	
Max. Impact Energy	2.4 J	
Impact Energy (EPTA 05/2009)	2.1 J	
No Load Speed	0-1200 rpm	
Blows Per Minute	0-4500 bpm	
Optimum Drilling Capacity [Concrete]	4-12 mm	
Drilling Capacity [Concrete/Wood/Metal]	24/26/13 mm	
Weight	3.1 kg	
Length x Height	301 x 202 mm	
Vibration Level	6.6 m/s ²	

- * 2 Batteries
- * Recommended Accessory: DT60302-QZ

DCG412M2

18V, 125mm, Angle Grinder



- Steel cut spiral bevel gears provide highest level of durability & low vibration, increasing user productivity
- Low profile jam pot gear case improves gear durability.
 Intelligent trigger & lock-off switch for enhanced work safety.
- & control Two position side handle offers greater comfort & control · Quick change wheel release allows quick and easy wheel

removal	
Sp	ecifications
oltage	18'

Specifications	
Voltage	18V
Battery Capacity	4.0 Ah
Disc Dia.	125 mm
Spindle Thread	M14
Switch Type	Trigger
No Load Speed	7000 rpm
Weight	2.5 kg
Length x Height	400 x 125 mm

- * 2 Batteries
- * Recommended Accessory: DWA8062-IN /DWA8052

5

54 mm

2.7 kg

9.1 m/s2

125 x 188 mm



DCG405P2

18V, 125mm, Brushless Angle Grinder



- · e-Brake stops wheel quickly when the trigger is released · e-Clutch reduces the kick back reaction in the event of a
- Mesh Covers restricts dust being sucked through the motor
- · Rubber overmould provides enhanced grip and comfort

Specifications	
Voltage	18V
Battery Type	Li-lon
Battery Capacity	5.0 Ah
Disc Diameter	125 mm
No load speed	9000 rpm
Spindle Thread	M14
Switch Type	Slider
Weight	2.37 kg

*2 Batteries

Length x Height

DCS331NT

18V, Top Handle Jigsaw



- Steel cut spiral bevel gears provide highest level of durability & low vibration, increasing user productivity
- Low profile iam pot gear case improves gear durability.
- · Intelligent trigger & lock-off switch for enhanced work safety
- Two position side handle offers greater comfort & control · Quick change wheel release allows quick and easy wheel
- removal

Specifications	
Voltage	18V
Battery Capacity	
No Load Stroke Rate	0-3000 spm
Stroke Length	26 mm
Bevel Capacity	45°
Depth of Cut (Wood/Metal)	135/10 mm
Weight	3.1 kg
Length x Height	305 x 215 mm

* DCS331NT Baretool

DCS570P2

18V, 184mm, Brushless Circular Saw



- · General purpose ripping, cross-cutting and beveling.
- · Additional handle for safe two-handed work E-Brake stops blade within 2sec after trigger is released
- Durable base Al shoe and LED light to improve cut line
- . Variable adjustment of the bevel angle to 57°

Specifications	
Voltage	18V
Battery Capacity	5.0 Ah
No Load Speed	5500 rpm
Blade Dia.	184 mm
Blade Bore Dia.	16 mm
Bevel Capacity	57°
Depth of Cut at 45°/90°	46/64 mm
Weight	4.2 kg
Length x Height	355 x 245 mm

* Recommended Accessory : DT99553-QZ / DT99554-QZ

* 2 Ratteries

DCG426P2

18V, Brushless Die Grinder



- · 3-Step speed dial improved application control
- Dual position variable speed switch improved gripping area and speed control
- . LED nose ring improved work piece visibility
- Mesh guard reduces motor contamination
- . Durable textured rubber nose increased comfort and control
- · Airstream directed away from user improved comfort in use

Specifications		
Voltage	18V	
Battery Capacity	5.0 Ah	
Collet Size	6 mm	
No Load Speed	0-10000/17,500/25,000 rpm	
Speed Settings	3	
Max. Wheel Dia.	38 mm	
Weight	1.82 kg	
Length x Height	380 x 85 mm	

310 x 125 mm



DCE530N

18V, Cordless Heat Gun



- \bullet DCE530 hot air gun reaches a temperature of 530 $^{\circ}$ C at a high setting and 290 $^{\circ}$ C at a low setting.
- Select a high or low temperature setting with the 2-adjustable temperature selector, which optimizes the temperature for specific applications.
- The tractor with built-in blocking switch prevents the tractor from being started accidentally accidents.
- The built-in LED lighting illuminates the workplace and improves visibility in small, limited spaces.

Specifications	
Voltage	18V
Temperature	290°-530° C
Air Flow	109- 190 L/Min
Weight	0.5 kg
Length	161 mm
Height	194.8 mm

DCM848P2

18V, Brushless Polisher





- The sideways battery pack allows for better ergonomics
- Rubber gear case overmold reduces surface imerfections and improves gripping surface
- · Can be held via the front grip or side handle
- Speed range of 2000 5500 OPM for all types of applications
- Variable speed on the trigger and dial helps to better control the tool during every step of the application

Specifications	
Voltage	12V
Battery Capacity	5 Ah
Polisher Type	Dual Action
Orbital Rate (No Load)	3000-8000 OPM
Orbital (throw)	15 mm
Handle Style	Side Handle & Gearcase Grip
Max Polishing Pad Dia.	125 mm
Run Time	20 min
Weight	2.9 kg

* 2 Batteries

18V, Brushless Oscillating Tool

DCS355D2

- DEWALT Brushless Motor delivers up to 57% more run time over brushed motors
- QUICK-CHANGE Accessory System allows blades and attachments to be changed quickly without the use of tools
- . DUAL-GRIP Variable Speed Trigger provides the ultimate speed and application control
- Bright LED light illuminates dark work surfaces for accurate

Specifications	
Voltage	18V
Battery Capacity	4.0 Ah
Oscillations Per Minute	0-20,000 opm
Oscillation	Angle
Switch Type	Variable Dual Grip
Weight	1.68 kg
Length x Height	310 x 150 mm
PT00745 07 / PT00705 07	

- * Recommended Accessory : DT20715-QZ / DT20705-QZ / DT20709-QZ / DT20712-QZ/DT20719-QZ / DT20700-QZ
- * 2 Batteries

DCS367P2

18V, Brushless Compact Reciprocating Saw





- · Compact saw allows better access to hard to reach cuts · Improved balance and ease of handling due to central
- motor position
- Four position blade clamp allows for flush cutting and improved versatility
- · Lever action keyless blade clamp for tool-free blade change LED for improved visibility of cut

Specifications	
Voltage	18V
Battery Capacity	5.0 Ah
No Load Stroke Rate	0-2900 spm
Stroke Length	28.6 mm
Depth of Cut [Wood/Pipe/PVC]	300/100/160 mm
Weight	2.9 kg
Length x Height	363 x 203 mm

* 2 Battereis

DCN660D2

18V, Brushless 16GA, Finish Nailer





- · Compact, lightweight & ergonomic design
- Sequential mode allows for precision placement and with production speed of upto 4nails per second
- · Brushless motor means offers low maintenance no need to replace brushes
- Brushless Motors provide up to 57% longer life and a longer life of the machine

Specifications	
Voltage	18V
Battery Type	Li-lon
Battery Capacity	2.0 Ah
Nail Diameter	1.6 mm
Nail Length	32-63 mm
Magazine Capacity	110 Nails
Operating mode	Bump and Sequential
Weight	2.8 kg
Length x Weight	310 x 305 mm

DCS371N

18V, Compact Bandsaw



- Ideally suited for cutting lengths of metal, including threaded rod, unistrut and steel pipework
 63mm cut capacity cuts up to DN 50 or 2^{mm} SCH 40 pipe
- Smooth cuts leaves surfaces burr-free
- . Creates little or no sparks when cutting metal
- Well balanced and easy to handle in all orientations including overhead

Specifications	
Voltage	18V
Battery Capacity	
No Load Speed	174 Metres/min
Blade Dimension	835 x 12 x 0.5 mm
Cutting Capacity	63.5 mm
Weight	3.9 kg
Length x Height	385 x 280 mm

* Baretool

DCN890P2

18V, Brushless Concrete Nailer



· Gas-free operation eliminates the need for fuel cells

- Variable power settings allow for pin depth adjustment and substrate versatility · Field-serviceable driver blade reduces downtime of tool
- Comparable application speed to gas concrete nailers
- · Dual LED worklights
- · Tool-free, interchangeable contact trips

Specifications	
Voltage	18V
Battery Type	Li-lon
Battery Capacity	5.0 Ah
Nail Diameter	2.6-3.7 mm
Nail Length	13-57 mm
Magazine Capacity	Up to 30 Nails
Operating Mode	Sequential & Rapid Cycle
Weight	4.8 kg
Length x Weight	415 x 390 mm



DCM565N

18V, 30cm, Brushless Chain Saw

BRUSHLESS



- · 30cm Oregon Bar and Chain
- High Efficiency Brushless Motor-Delivers up to (70) 4x4" cuts per charge (18V, 5Ah)
- · Automatic Oiling Reduced Maintenance
- Tool Free Bar fitment & Chain Tensioning Fast Chain Adjustments
- · Variable Speed Trigger No pull starting

Specifications	
Voltage	18V
Bar Length	30cm
Cutting Capacity	26cm
Chain Speed	7.68m/s
Chain Brake	< 1sec
Variable Speed	Yes
Chain Tensioninge	Tool Free
Oil Capacity	115ml
Weight	3.8 kg
Length x Width X Height	

* Bare Tool

DCS491NT

18V, Metal Shear




- · Accurate sheet metal cutting solution.
- . Easy to handle tool to cut duct work on ground and overhead
- Variable speed trigger. D handle allows users to push through cut 360° tool free swivel head which allows user to access tight quarters while maintaining comfort.

 • Cuts 7/32" strip which continuously curls out of the cutting
- area providing consistent and accurate cuts

Specifications	
Voltage	18V
Battery Capacity	
No Load Stroke Rate	0-2450 spm
Cutting Capacity [Mild Steel]	1.3 mm
Cutting Capacity [Stainless Steel]	1.0 mm
Weight	1.8 kg
Length x Height	394 x 200 mm

* Bare tool.



DCM562P1

18V. Brushless Blower



- Quiet under 65dB for use in noise restricted areas
- Lightweight and Compact Design at just 3.2kg
- Comfort grip handle ergonomically optimised handle size and position with an over-mould for additional user comfort
- Variable trigger and speed lock allows for total power control, with the ability to lock speeds"

Specifications	
Voltage	18V
Battery Capacity	5.0 Ah
Blow Speed	145km/h
Blow Area Volume	0-400cfm
Variable Speed	Yes
Lock On Switch	Yes
Weight	3.3 kg
Length x Height	

DCR017

XR DAB Construction Radio Charger





- . DAB+ and FM tuner receives digital and analogue signal
- Accepts 12V. 14.4V and 18V XR Li-lon batteries
- . Two AC power outlets offer more versatility for jobsite power
- · 3.5mm auxiliary port allows for connection to portable audio devices
- Blow moulded roll cage with 6 impact resistance points for maximum durability
- . Twin sets of woofers and tweeters with ported bass

Specifications	
Power Source	AC/DC
Mains Voltage	230-240
Battery Voltage	10.8-18
Battery Type	Li-lon
Approx. Charging Time	45-120 min
Weight	5.7 kg

DCD240X2

54V, Dual Handle Mixer







- · Achieves 1600 MWO and completes some of the toughest mixing applications
- Enclosed battery compartment helps to protect the battery and terminals from contamination
- Includes a 5/8" keyed chuck and accepts most common paddles
- Dual-action trigger helps prevent unintentional start-up

Specifications		
54V		
9.0 Ah		
160 mm		
M14		
Yes		
0-225-350-475-600-725 rpm		
Yes		
6.15 kg		
550 x 430 mm		

- * 2 Batteries
- * Includes 160mm swirl mixing paddle

DCM563PB

18V, 55cm, Cordless Hedge Trimmer



- . Wrap around aux handle for a comfortable grip in
- Extended runtime: up to 75min trimming per charge (with a 5.0Ah battery)
- Compact and lightweight design for less user fatigue whilst trimming
- Latest range extension to the XR system professional performance with the added convenience of being

Specifications		
Voltage	18V	
Battery Chemistry	Li-ion	
Battery Capacity		
Blade Length	55cm	
Cutting Gap	19 mm	
Blade Strokes	1400 spm	
Weight	3.5 kg	

* Bare Tool

DCE531N

18V, Pencil Vibrator



- · 28.6mm dia.vibrator delivers maximum consolidation power
- · 4 foot long flexible shaft for easy use and long reach.
- 15,000 VPM (under load) delivers maximum consolidation efficiency.
- Tool free locking nut allows easy removal of shaft for
- · Light and compact, suitable for single piece operation
- · Sealed motor and drive shaft for improved durability

Specifications		
Voltage	18V	
Battery Capacity		
Vibrations / Minute	15000 vpm	
Shaft Length	1.2 m	
Head Dia.	28.6 mm	
Weight	3.08 kg	
Length x Height	390 mm x 200 mm	

* Bare tool 1 mtr shaft included

DCH333X2

54V, 30mm, Brushless 3 Mode SDS-Plus Hammer



- · 3 Mode rotary hammer. Rotation with percussion,
- Class leading vibration less fatigue with only 8.7m/s Integrated dust extractor
- The powerful battery provides 60 holes of 18 x 80mm

Specifications		
Voltage	54V	
Battery Capacity	9.0 Ah	
Max. Impact Energy	4.2 J	
No Load Speed	0-1000 rpm	
Blows Per Minute	0-4480 bpm	
Opti Drilling Capacity [Concrete]	6-20 mm	
Drilling Cap [Concrete/Wood/Metal]	30/30/13 mm	
Weight	4.9 kg	
Length x Height	400 x 250 mm	
Vibration Level	7.5 m/s ²	

* 2 Batteries 7 * Bare Tool Also Available DCH333NT-XJ

DCMW564N

Brushless Lawn Mower



- 51CM Durable Metal Deck For Lawn Areas Upto 800m²
- High-Efficiency XR Brushless Motor
- Runs with 2x18V DEWALT XR Batteries
- Two Port Electronic Dashboard, Provides Instant Feedback On Battery Charge Status
- Compact & Lockable Heavy Duty Rubber Wheels for Easy Transport & Storage"

Specifications		
Voltage	18V	
Grass Collection Capacity 55		
Deck Size	51cm	
Cutting Capacity	48cm	
Cutting Height Setting	25/38/57/74/86 mm	
Cut Area/Charge	Up to 800 m² (5.0Ah batteries)	
Weight	27 kg	

* Bare Tool

DCC018N

18V. Inflator



- Compact, lightweight, high-performance inflator and deflator with an LED light allows use at night or in low-light conditions
- · High pressure hose quickly inflates items such as tyres (size
- 235/70R17) inflated in 400 seconds

 Output of 0.35l/min@6.2 bar and 0.6l/min@2 bar for quick inflation
- . High pressure output with a maximum of 11 BAR, 160 PSI, ideal for
- to inflating tyres

Specifications		
Voltage	18V	
Unit of Measure	BAR / KPA / PSI	
Dual Display	Target / Actual pressure	
Max. Air Pressure	11 bar	
Gauge Accuracy	+/- 0.15 bar	
Deflate Function	Yes	
Air Volume	0.35ltr/min [6.2 bar] 0.6ltr/min [2 bar]	
Corded Power Supply	Yes (230V and 12V))	
Weight	2.3 kg	
Length x Height	330 x 280 mm	

* Bare tool

DCH481X2

54V, 40mm, Brushless SDS Max Hammer



- 6.1J's of impact energy provides corded power without the cord
- E-Clutch for maximum control in bind-up situations Active Vibration Control reduces vibration felt by the user at the handles.
- · 3 mode with rotation stop

54V
9.0 Ah
7.3 J
540 rpm
3150 bpm
16-30 mm
40 / 100 mm
6.65 kg
502 x 263 mm
9.4 m/s ²

- 2 Batteries
- * MT0

DCH733N

54V, 48mm, Brushless SDS-Max® Combination Hammer





- · Designed with electronic speed & impact energy control
- · Offers unrivaled cordless performance & runtime
- Anti-rotation system detects loss of control and prevents user injury
- · Electronic speed and impact energy control
- Ideal for demolition applications in brick, masonry and light chasing in concrete, due to rotation stop mode

Specifications		
Voltage	54V	
Max. Impact Energy	15.7 J	
No Load Speed	177-355 rpm	
Blows Per Minute	1350-2705 bpm	
Optimum Drilling Capacity [Concrete]	24-42 mm	
Drilling Capacity [Concrete/Core bit]	48 / 125 mm	
Chipping Mode	No	
Weight	9.8 kg	
Length x Height	597 x 284 mm	
Vibration Level	9.0 m/s ²	

- * Baretool
- * MT0



DCC1054N

54V, Brushless Compressor





- Fence system provides 610 mm of rip capacity in a portable design for cutting large sheet materials to size
- · Cast table top design ensures accuracy and precision
- Overload protection system ensures powerful performance in hard, wet or frozen woods
- · Quick hevel lock

* Bare Tool

Specifications		
Voltage	54 V	
Tank Volume	10L	
Air Delivery [at 7 BAR]	31 L/min	
Max. Pressure	9.3 BAR	
Regulated Pressure Rating	0 - 9.3 BAR	
Quick Connect Type	Universal EU 1/4"	
Pump Type	Pump Type Oil-free	
Weight	11 kg	
Length x Height	360 x 420 mm	

DCS690N

54V, 230mm, Brushless Cut-off Saw







- The heavy load indicator light provides the user with real time power and runtime feedback.
- Features a dual-sided water delivery system
- · Also features a beltless all-metal drive-train.
- · With a rotatable, 5-position guard.
- Ideal for demolition applications in brick, masonry and light chasing in concrete

Specifications		
Voltage	54V	
No Load Speed	6600 rpm	
Blade Dia.	230 mm	
Blade Bore Dia.	22.2 mm	
Max. Depth of Cut	83 mm	
Water Pipe Connection	Yes	
Weight	6.25 kg	
Length x Height	640 x 250 mm	

* Bare Tool. * DT40260 Extreme Diamond Wheel (230mm) to be ordered separately

DCS575T2

54V, 67mm, Brushless Circular Saw





- Brushless Motor 1500W power
- Runtime Per Charge 50 x 100mm pine
- · Dust Extraction Improved compatible with Air Lock
- · Led Light Improve cut line visibility
- · Durable Base Aluminum Shoe

Specifications		
Voltage	54V	
Battery Capacity	6.0 Ah	
No load speed	5800 rpm	
Blade Diameter	190 mm	
Blade Bore Diameter	30 mm	
Bevel Capacity	57°	
Max. Depth of cut at 45°/90°	49/67 mm	
Weight	4.65 kg	
Length x Height	355 x 245 mm	

- * 2 Batteries





DCS388T2

54V, Brushless Reciprocating Saw



- Tool free 2P blade clamp with Tool free blade change
- Low vibration crank type gearbox giving class leading 14m/s²
- LED work light increased visibility
- Two-position blade clamp allows for flush cutting and increased versatility

Specifications		
Voltage	54V	
Battery Capacity	6.0 Ah	
No Load Stroke Rate	2400 spm	
Stroke Length	40 mm	
Depth of Cut [Wood/Pipe/PVC]	300/130/160 mm	
Weight	5.6 kg	
Length x Height	918 x 219 m	

- * 2 Batteries
- * Recommended Accessory : DT99553-QZ/DT99554-QZ

DCV586MN

54V, Brushless M Class Dust Extractor





- Brushless Motor 1500W power
- Runtime Per Charge 50 x 100mm pine
- Dust Extraction Improved compatible with Air Lock
- Led Light Improve cut line visibility
- . Durable Base Aluminum Shoe

Specifications	
Voltage	54 V
Max. Airflow	70 l/sec
Wet / Dry Capacity	15 L
Vacuum Class	M Class (99.9% dust)
Hose Length/ Dia.	2.5m / 32 mm
Filter System	Automatic Dual Filter Cleaning
Remote Tool Actuation	Yes
Weight	9.5 kg
Length x Height	440 x 330 mm

DCG414T2

54V, 125mm, Brushless Angle Grinder



- Electronic brake stops the blade in less than 2 sec when trigger is released
- Electronic clutch reduces the kickback reaction in the event of a pinch or stall
- Safety guard designed for 115mm up to 125mm
- Two position side handle offers greater comfort and

Specifications			
Voltage	54V		
Battery Capacity	6.0 Ah		
Disc Dia.	125 mm		
Spindle Thread	M14		
Switch Type	Trigger Switch		
No Load Speed	9000 rpm		
No Volt Switch	Yes		
OverLoad Protection	Yes		
Weight	3.2 kg		
Length x Height	400 x 125 mm		

54V

* 2 Batteries * Bare Tool Also Available DCG414NT-XJ

DCS7485T2

54V, 210mm, Brushless Table Saw





- Fence system provides 610 mm of rip capacity in a portable design for cutting large sheet materials to size
- Cast table top design ensures accuracy and precision
- Overload protection system ensures powerful performance in hard, wet or frozen woods
- Quick bevel lock

Voltage 54 V Battery Capacity 6.0 Ah No Load Speed 5800 rpm Blade Dia. 210 mm Blade Bore Dia. 30 mm Bevel Capacity -3 to 48° Ripping Capacity [R/L] 610/318 mm Depth of Cut at 45°/90° 45/65 mm Table Size 485 x 485 mm Weight 21.5 kg Length x Height 605 x 330 mm	Specifications		
No Load Speed 5800 rpm Blade Dia. 210 mm Blade Bore Dia. 30 mm Bevel Capacity -3 to 48° Ripping Capacity [R/L] 610/318 mm Depth of Cut at 45°/90° 45/65 mm Table Size 485 x 485 mm Weight 21.5 kg	Voltage	54 V	
Blade Dia. 210 mm Blade Bore Dia. 30 mm Bevel Capacity -3 to 48° Ripping Capacity [R/L] 610/318 mm Depth of Cut at 45°/90° 45/65 mm Table Size 485 x 485 mm Weight 21.5 kg	Battery Capacity	6.0 Ah	
Blade Bore Dia. 30 mm Bevel Capacity -3 to 48° Ripping Capacity [R/L] 610/318 mm Depth of Cut at 45°/90° 45/65 mm Table Size 485 x 485 mm Weight 21.5 kg	No Load Speed	5800 rpm	
Bevel Capacity -3 to 48° Ripping Capacity [R/L] 610/318 mm Depth of Cut at 45°/90° 45/65 mm Table Size 485 x 485 mm Weight 21.5 kg	Blade Dia.	210 mm	
Ripping Capacity [R/L] 610/318 mm Depth of Cut at 45°/90° 45/65 mm Table Size 485 x 485 mm Weight 21.5 kg	Blade Bore Dia.	30 mm	
Depth of Cut at 45°/90° 45/65 mm Table Size 485 x 485 mm Weight 21.5 kg	Bevel Capacity	-3 to 48°	
Table Size 485 x 485 mm Weight 21.5 kg	Ripping Capacity [R/L]	610/318 mm	
Weight 21.5 kg	Depth of Cut at 45°/90°	45/65 mm	
	Table Size	485 x 485 mm	
Length x Height 605 x 330 mm	Weight	21.5 kg	
	Length x Height	605 x 330 mm	

* 2 Ratteries

DCM575X1

54V, 40cm Brushless Chain Saw



- Up to 65 6x6 cuts per charge
- Automatic Oiling
- Tool Free Bar Fitment and Chain Tensioning
- Ergonomic Handle with Variable Speed Trigger Variable Speed Trigger - No pull starting
- High Efficiency Brushless Motor Delivers up to (130) 4x4" cuts per charge (3.0 Ah)

Specifications		
Voltage	54V	
Battery Capacity	9.0 Ah	
Bar Length	40cm	
Cutting Capacity	40cm	
Chain Speed	15m/s	
Chain Brake	< 1sec	
Chain Tensioning	Tool Free	
Oil Capacity	115ml	
Weight	5.4 kg	
l enath x Width x Heiaht	880 x 240 x 230mm	

* Chain: DT20663 * Recommended Accessory : DT20660-QZ / DT20661-QZ / DT20663-QZ / DT20664-QZ

* Bare Tool 8





DCM571N

54V, 38cm, Brushless Grass Trimmer & Brush Cutter



- Fast Cutting 38cm cutting swath for fast job completion over large areas.
- Includes Brush cutter Adapter kit & Brush Knife -simple grass trimming to heavy duty clearing work.
- High efficiency Brushless motor with metal motor housing Longer runtime, longer life, more durability &
- · Supplied with 2.0mm twisted line for fast, efficient

Specifications			
Voltage	54V		
Cutting Width/Swathe	38cm (25.5cm with brush knife)		
Line Dia.	2.0 mm		
Cutting Speed	0-5100 / 5600rpm		
Brush Cutter Adaptor Kit	Yes		
Line Length	7.5 m		
Tool Length	1.8 m		
Weight	5.8 kg		

* Bare Tool



DCM572N

54V, Brushless Blower



54V



- Clear more debris, quickly with up to 423 CFM & 207 Km/h / 128 mph
- Variable speed trigger for improved control in all applications. Speed lock provides full power control without having to hold down the trigger, reduces fatigue
 High efficiency brushless motor delivers up to 15 min run time using an 18V/54V 3/94h Battery)
 Connect but designed.
- Curved tube design creates rotational control and reduces fatigue

Specifications		
Voltage	54V	
Blow Speed	0-207km/h	
Blow Area Volume	0-207km/h	
Variable Speed	Yes	
Lock On Switch	Yes	
Weight	4.4 kg	

* Bare Tool

BATTERIES & CHARGERS

DCB125

10.8V, 1.3Ah, Battery







- Longer life, lightweight slide pack design
- Compatible with all DeWalt 10.8 Volt tools.
- No memory effect and virtually no self-discharge for maximum productivity and less downtime.
- Lightweight design provides user with better ergonomics
- . No memory effect and virtually no self-discharge for maximum productivity and less downtime.

Specifications			
Voltage	10.8V		
Battery Type	Li-lon		
Battery Capacity	2.0 Ah		
Weight	0.2 kg		
Length x Height	85 x 35		

DCB127

10.8V, 2.0Ah, Battery





- 40 minutes charge time
- . Long life Li-ion battery pack
- More than double the charge cycles of NiCD/NiMH packs
- · Lightweight design
- No memory effect and virtually no self-discharge
- . Compatible with all DeWalt 10.8V/12V tools

Specifications			
Voltage	10.8V		
Battery Capacity	2.0Ah		
Tool Compatibility	All 10.8V* Li-lon		
	(*12V max. equivalent)		
Tool Connect	No		
Weight	0.2 kg		
Length x Height	85 x 35 mm		

DCB181

18V, 1.5Ah, Battery







- DEWALT XR Li-lon Battery Technology offers extended runtime and optimised power to complete applications quickly
- Lightweight and compact design reduces fatigue
- No memory effect
 No memory effect and virtually no self-discharge for maximum productivity & less downtime

Specifications			
Voltage	18V		
Battery Type	Li-lon		
Battery Capacity	1.5 Ah		
Tool Compatibility	All 18V Li-Ion DEWALT Tools		
Weight	0.35 kg		
Length x Height	110 x 45 mm		

DCB183

18V, 2.0Ah, Battery Pack







- DEWALT XR 2.0Ah Li-lon Battery Technology offers extended runtime and optimized power to complete applications quickly
- LED State of Charge Indicator helps manage pack charging
- Lightweight design provides the user with upgraded runtime
 Compatible with all DEWALT XR Li-lon 18V Tools
- No memory effect

Specifications		
Voltage	18V	
Battery Capacity	2.0Ah	
Tool Compatibility	All 18V Li-Ion DEWALT tools	
Tool Connect	No	
Weight	0.40 kg	
Length x Height	110 x 45 mm	

DCB187

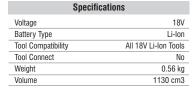
18V, 3Ah, Battery





- No memory effect and virtually no self-discharge for
- maximum productivity and less downtime • The LED charging lamp indicates the charging status
- . Compatible with all 18 V XR machines from DEWALT

• DEWALT 18V XR 3Ah battery offers a higher capacity in a more compact housing



DCB189

18V, 4Ah, Battery



- DEWALT 18V XR 4Ah compact battery offers ultimate performance
- No memory effect and virtually no self-discharge for maximum productivity and shorter charging time
- · LED charging indicator

Voltage

Weight

Battery Capacity

Tool Connect

Length x Height

Tool Compatibility

Compatible with all DEWALT XR Li-ion 18 V tools

Specifications

DCB184 18V, 5Ah, Battery







- The new DEWALT 5.0Ah XR Li-lon battery packs will deliver 66% more runtime than a standard 3.0Ah battery pack
- LED State of Charge Indicator helps manage pack charging
 No memory effect and virtually no self-discharge for
- maximum productivity & less downtime
- · Protection against overheat, overload and deep discharge conditions increases battery life
- · Excellent electrical characteristics

Specifications		
Voltage	18V	
Battery Capacity	5.0Ah	
Tool Compatibility	All 18V Li-Ion DEWALT Tools	
Tool Connect	No	
Weight	0.62 kg	
Length x Height	110 x 65 mm	

DCB546

18V / 54V, 6.0Ah / 2.0Ah Flexvolt Battery





- The new XR FLEXVOLT battery runs at 54V on all XR FLEXVOLT tools
- · Runs at 18Von all 18V XR tools and chargers
- State of charge indicator on battery body.
- · Ideal for high powered applications.

Batteries	18V	54V
DCB546	6.0	2.0
Voltage		18V / 54V
Battery Capacity		6.0Ah / 2.0Ah
Tool Compatibility	All 18V 8	54V Li-Ion DEWALT Tools
Tool Connect		No
Weight		1.05 kg
Length x Height		125 x 90 mm

181/

4.0Ah

0.6 kg

118 x 50 mm

No

All 18V Li-Ion DEWALT Tools



No

Length x Height

1.25 kg

135 x 95 mm

DCB547

18V / 54V, 9.0Ah / 3.0Ah Flexvolt Battery





- The new XR FLEXVOLT battery runs at 54V on all XR FLEXVOLT tools
- . Runs at 18Von all 18V XR tools and chargers.
- · State of charge indicator on battery body.
- Ideal for high powered applications.
- **Batteries** 18V 54V DCB547 9.0 3.0 Voltage 18V / 54V 9.0Ah / 3.0Ah Battery Capacity Tool Compatibility All 18V and 54V Li-Ion DEWALT Tools

DCB548

 $18 \text{V} \, / \, 54 \text{V}, \, 12.0 \text{Ah} \, / \, 4.0 \text{Ah}$ Flexvolt Battery





- . A 54V Battery that has unprecedented levels of power
- On a new XR FLEXVOLT power tool the battery voltage steps up to deliver game changing levels of performance
- One battery for multiple use and extended runtime
- · Includes transport cap for safe transportation of batteries
- 22mm High Capacity Battery Cells
- · State of charge indicator on battery body.
- · Ideal for high powered applications.

Batteries	18V	54V
DCB548	12.0	4.0
Voltage		18V / 54V
Battery Capacity		12.0Ah / 4.0Ah
Tool Compatibility	All 18V and	d 54V Li-Ion DEWALT tools
Tool Connect		No
Weight		1.25 kg

DCB107

18V, 3Ah, Charger



- . Compatible with all 20V & 60V max Dewalt XR Li ion Standard XR and FLEXVOLT batteries
- Fan assisted cooling of batteries results in faster charge cycle time and reduces downtime in the field

Specifications

- · Charges a DCB606 6.0Ah battery in 1 hour
- · On board battery diagnostics

Battery Type

Tool Connect

Weight

Volume

135 x 95 mm

Tool Compatibility





DCB115

Multi Voltage Charger

- · Charges DEWALT 10.8V, 18V XR Li-lon batteries Charges 2.0Ah battery pack in 30 minutes
- Diagnostic LED indicator communicates battery charge status
- Wall mountable

Li-lon

Nο

0.56 kg

18V

2 x 2.0Ah Li-lon XR battery

25.7 x 7.5 x 22.5mm

DCB 115 system-quick charger

1130 cm3

All 18V Li-Ion Tools

· Compact size for easy storage

Specifications	
Voltage	10.8V - 18V
Charging Current	4A
Charging Time	30 mins (18V 2.0Ah)
Weight	0.50 kg
Length x Height	150 x 80 mm

DCB118

18V / 54V, Fast Charger



Tool Connect

Length x Height

Weight



- The XR fan-cooled charger operates between 4°C and 40°C and is also wall mountable to keep the job site tidy. (Standard XR 18V & XR FlexVolt)
- · Charges 4A battery in 30 min. & 2A in 15 min.

DCB132

Dual Port Battery Charger



- · Charges 10.8-18V XR and XR FLEXVOLT batteries
- Dual port with 4.0A simultaneous output current on
- Diagnostic LED indicator communicates battery charge

DCB115D2

XR Charger + 2 x 2.0Ah Battery



Voltage

Battery

Charger

Weight

Product Dimensions



- The charger can be used for 10.8 V, and 18 V XR Li-lon sliding batteries from DEWALT
- The charger charges a 2.0 Ah Ah battery in 30 minutes
- · Diagnostic system with LED indicator indicates the charging status: charged, charging in progress, power supply problem and battery too hot or too cold.

Specifications

. No memory effect and no self-discharge

	XR Charger $+ 2 \times 5.0$ Ah Battery
į	
	12-12



DCB115P2

- The charger can be used for 10.8 V, and 18 V XR Li-lon sliding batteries from DEWALT
- The charger charges a 2.0 Ah Ah battery in 30 minutes
- · Diagnostic system with LED indicator indicates the charging status: charged, charging in progress, power supply problem and battery too hot or too cold.
- · No memory effect and no self-discharge

Specifications	
Voltage	18V
Battery	2 x 5.0Ah Li-lon XR battery
Charger	DCB 115 system-quick charger
Product Dimensions	130 x 135 x 200mm
Weight	1.7kg

Voltage 18V (included Flexvolt) Charging Current 8A Charging Time 60 mins (18V 6.0Ah) Weight 0.65 kg Length x Height 150 x 80 mm

DWD014

DRILLS & FASTENERS

Specifications

Voltage 10.8V-18V (Included Flexvolt) Battery Type Li-lon Charging Current 2x 4A Charging Time 90 min (6 Ah) 1.2 kg Weight Length x Height 320 x 80 mm

Specifications

701W, 10mm Rotary Drill



- It is a 550W corded drill with 10mm chuck capacity
- · Variable speed switch control to suit different materials

Specifications		
Power Input	550W	
Chuck Capacity	10 mm	
No Load Speed	0-2800 rpm	
Max. Torque	7.9 Nm	
Drilling Capacity [Wood/Metal]	25/10 mm	
Spindle Thread	1/2" x 20 U.N.F	
Weight	1.34 kg	
Length x Height	225 x 170 mm	



DWD112S



- · Rubber grip gives maximum comfort
- · Ideal for use in a woodworking or light metal.
- · Size, balance and weight designed for one handed
- · Variable speed switch control to suit different materials · An integrated belt clip allows tool to be carried while
- freeing up both hands

Cassiliantiana		
Specifications		
Power Input	701W	
Chuck Capacity	10 mm	
No Load Speed	0-2500 rpm	
Max. Torque	10.9 Nm	
Drilling Capacity [Wood/Metal]	25/10 mm	
Spindle Thread	1/2" x 20 U.N.F	
Weight	1.8 kg	
Length x Height	230 x 190 mm	

DWD024

750W, 13mm, Keyed Percussion Drill



- Low weight ensures the drill is easy to reduces user fatigue
- Trigger sensitive variable speed switch allows a user to drill slowly for precision accuracy when starting to drill a hole
- Lock on button gives the user the option to keep the machine continually running when doing repetitive operations

Specifications		
Power Input	750W	
Chuck Capacity	13 mm	
No Load Speed	0-2800 rpm	
Max. Torque	8.6 Nm	
Blows Per Minute	47600 bpm	
Drilling Capacity [Wood/Metal/Concrete	25/13/16 mm	
Weight	1.82 kg	
Length x Height	255 x 180 mm	

DWD524K

1100W, 13mm 2 Speed Pistol Percussion Drill



- Improved drilling performance from powerful new motor
- · Innovative mode selection collar allows intuitive
- . Two speed gearbox for increased versatility.
- · Mechanical clutch increase user control and protection.

 Heavy duty 13mm keyless steel chuck allows quick bit change whilst offering bit retention 	
Considirations	

Power Input	1100W
Chuck Capacity	13mm
Speed Setting	2 speed
No Load Speed	0-1250/0- 3500 rpm
Max. Torque	40/20 Nm
Blows Per Minute	0-56000 bpm
Max. Drilling Capacity	
[Wood / [Metal / Concrete	40/13 /22 mm
Weight	2.8 kg
Length x Height	370 x 210 mm





DW263K

Depth Sensitive Screwdriver



- · Ideal for facade, cladding and roofing applications
- Specially designed for working with self-drilling screws
- Removable depth sensitive "set and forget" nosepiece for consistent fastener depth
- Soft grip surface on handle and switch to reduce

vibration and enhance user comfort.	
Specifications	

opoomount	,,,,
Power Input	540W
Max. Torque	14.5 Nm
No Load Speed	0-2500 rpm
Max. Screw Dia.	6.3 mm
Bit Holder	6.35 mm (Hex)
Weight	1.3 kg
Length x Height	301 x 186 mm

DW268

540W, 6.3mm, Versaclutch Screwdriver



- · Ideal for screw driving applications in wood, plastic & metal
- Versatile tool with torque control up to 26 Nm
- Unique Versa Clutch Torque Control System allows a torque level to be set for driving screws into material of inconsistent density such as wood

Specifications		
Power Input	540W	
Max. Torque	4-26 Nm	
No Load Speed	0-2500 rpm	
Max. Screw Dia.	6.3 mm	
Bit Holder	6.35 mm (Hex)	
Weight	1.3 kg	
Length x Height	301 x 187 mm	

DW269

540W, 6.3mm, Versaclutch Screwdriver



- Ideal for screw driving applications in wood, plastic & metal
- · Versatile tool with torque control up to 42 Nm
- Unique Versa Clutch Torque Control System allows a torque level to be set for driving screws into material of inconsistent density such as wood

Specifications		
Power Input	540W	
Max. Torque	4-42 Nm	
No Load Speed	0-1000 rpm	
Max. Screw Dia.	6.3 mm	
Bit Holder	6.35 mm (Hex)	
Weight	1.3 kg	
Length x Height	301 x 187 mm	

HAMMERS 8

BREAKER

DW292

710W, 1/2", Impact Wrench



- 440 Nm of deliverable torque in forward & reverse
- · Higher torque & faster speed increases productivity
- Soft grip handle to reduce vibrations and to enhance
- · Robust design for increased durability

Specifications		
Power Input	710W	
Max. Torque	440 Nm	
No Load Speed	2200 rpm	
Impacts Per Minute	2700 ipm	
Weight	3.2 kg	
Length x Height	292 x 216 mm	

* Cordless Option Available, DCF899P2 (950Nm)

* Cordless Option Available, DCF620NT-XJ

DW294

710W, 3/4," Impact Wrench



- 440 Nm of deliverable torque in forward & reverse
- · Higher torque & faster speed increases productivity
- Soft grip handle to reduce vibrations and to enhance user comfort
- · Robust design for increased durability

Specifications		
Power Input	710W	
Max. Torque	440 Nm	
No Load Speed	2200 rpm	
Impacts Per Minute	2700 ipm	
Weight	3.2 kg	
Length x Height	292 x 216 mm	

1200W, 2 Speed, Magnetic Drill Press



- Overload protection with 3 stage LED indicator.
- No volt switch prevents inadvertent restart after power failure.
- . Standard Equipment: 3 jaw chuck with adaptor for straight shank drill bits, safety chain, lubrication system, drill guard,

Specifications	
Power Input	1200W
Speed Settings	2 speed
No Load Speed	300/450 rpm
Cutter Holder	19 mm Weldon shank (3/4")
Cutting Depth with Cutters	50 mm
Cutting Dia. with Cutters	50 mm
Drill Point Pressure	317 kg
Clamping Force	3800 N
Stroke Length	147 mm
Weight	14.55 kg
Magnetic Base Dimensions	180 x 84 mm

DWE1622K



- · Compact and light weight unit

Specifications		
Power Input	1200W	
Speed Settings	2 speed	
No Load Speed	300/450 rpm	
Cutter Holder	19 mm Weldon shank (3/4")	
Cutting Depth with Cutters	50 mm	
Cutting Dia. with Cutters	50 mm	
Drill Point Pressure	317 kg	
Clamping Force	3800 N	
Stroke Length	147 mm	
Weight	14.55 kg	
Magnetic Base Dimensions	180 x 84 mm	

D25032B

22mm, 2 Mode, SDS-PLUS® Hammer



- Ideal for drilling anchor and fixing holes into concrete and masonry from 4 to 22 mm in diameter
- Impact-stop for drilling in wood; steel; ceramic and screwdriving applications
- Large hammer mechanism delivers high performance with low stress to the critical components resulting in better durability

Specifications		
Power Input	710W	
Max. Impact Energy	2.1 J	
No Load Speed	0-1550 rpm	
Blows Per Minute	0-5680 bpm	
Optimum Drilling Capacity [Concrete]	4-12 mm	
Drilling Capacity [Concrete]	22 mm	
Drilling Capacity [Core bit/Wood/Metal]	50/30/13 mm	
Weight	2.5 kg	
Length x Height	330 x 210 mm	
Vibration Level	13.6 m/s ²	

* Recommended Accessory-DT60302-QZ

D25033K

* Cordless Option Available, DCF897N (950Nm)

22mm, 3 Mode, SDS-Plus Hammer



- · Ideal for drilling anchor and fixing holes into concrete and masonry from 4 to 22 mm in diameter

 Rotation-stop for light chiseling applications in brick,
- soft masonry and occasionally concrete
- · Impact-stop for drilling in wood, steel, ceramic and screw driving applications

Specifications		
Power Input	710W	
Max. Impact Energy	2.1 J	
No Load Speed	0-1550 rpm	
Blows Per Minute	0-5680 bpm	
Optimum Drilling Cap [Concrete]	4-12 mm	
Drilling Cap [Concrete]	22 mm	
Drilling Cap [Core bit/Wood/Metal]	50/30/13 mm	
Weight	2.5 kg	
Length x Height	330 x 210 mm	
Vibration Level	13.6 m/s ²	

D25133K

26mm, 3 Mode, SDS-Plus Hammer



- Ideal for drilling anchor and fixing holes into concrete and masonry from 4 to 28 mm in diameter
- · Rotation-stop for light chiselling applications in brick,
- soft masonry and occasionally concrete

 Mechanical clutch eliminates sudden high-torque reaction should the bit jam
- · Electronic variable speed for total control in any

Specifications		
Power Input	800W	
Max. Impact Energy	2.8 J	
No Load Speed	0-1500 rpm	
Blows Per Minute	0-5500 bpm	
Optimum Drilling Cap [Concrete]	4-14 mm	
Drilling Cap [Concrete]	26 mm	
Drilling Cap [Core bit/Wood/Metal]	50/30/13 mm	
Weight	2.6 kg	
Length x Height	335 x 210 mm	
Vibration Level	15.4 m/s ²	

D25143K 28mm, 3 Mode, SDS-Plus Hammer



- · Ideal for drilling anchor and fixing holes into concrete and masonry from 4 to 28 mm in diameter
- Rotation-stop for light chiselling applications in brick, soft masonry and occasionally concrete
- Mechanical clutch eliminates sudden high-torque reaction should the bit jam
- · Electronic variable speed for total control in any application

l		
	Specifications	

Specifications	
Power Input	900W
Max. Impact Energy	3.2 J
No Load Speed	0-1450 rpm
Blows Per Minute	0-5350 bpm
Optimum Drilling Cap [Concrete]	4-18 mm
Drilling Cap [Concrete]	28 mm
Drilling Cap [Core bit/Wood/Metal]	65/30/13 mm
Weight	3.0 kg
Length x Height	320 x 390 mm
Vibration Level	14.9 m/s ²

D25333K 30mm, 3 Mode, SDS-Plus Hammer





- Rotation stop mode for light chiselling in soft masonry, plaster, tiles and light concrete and impact-stop mode for rotary only drilling in wood and metal.
- Mechanical clutch reduces sudden high-torque reaction.
- Compact, lightweight and ergonomic design.
 Ideal for drilling anchors and fixing holes into concrete, brick and masonry from 4mm to 30mm.

Specifications		
Power Input	950W	
Max. Impact Energy	4.2 J	
No Load Speed	0-1150 rpm	
Blows Per Minute	0-5200 bpm	
Optimum Drilling Cap [Concrete]	6-20 mm	
Drilling Cap [Concrete]	30 mm	
Drilling Cap [Core bit/Wood/Metal]	65/30/13 mm	
Weight	3.7 kg	
Length x Height	355 x 250 mm	
Vibration Level	6.9 m/s ²	

* Cordless Ontion Available DCH333X2





* Recommended Accessory-DT60302-QZ







D25481K

40mm, SDS Max Combi Hammer



- Active vibration control system incorporating a floating rear handle to reduce vibration
- Ideal for drilling large anchor; fixing and through holes in concrete and masonry from 6 to 32 mm in diameter
- · Optimised power to weight ratio good power in light weight package

Spacifications

Specifications		
Power Input	1050W	
Max. Impact Energy	7.3 J	
No Load Speed	540 rpm	
Blows Per Minute	3150 bpm	
Optimum Drilling Cap [Concrete]	16-30 mm	
Drilling Cap [Concrete]	40 mm	
Drilling Cap [Core bit]	100 mm	
Weight	5.9 kg	
Length x Height	453 x 263 mm	
Vibration Level	9.4 m/s ²	

D25733K

48mm, SDS Max Combi Hammer - With Quick Change Chuck



- · Protects user from the effects of vibration, including numbness and tingling in the hands, without fatigue
- Offers users more control by adjusting speed of drilling or chipping based upon the thickness and density of the material they are working with.
- Anti-rotation system allows the tool to stop in-case of bind up situation.

Specifications		
Power Input	1600W	
Max. Impact Energy	15.7 J	
No Load Speed	177-355 rpm	
Blows Per Minute	1350-2707 bpm	
Optimum Drilling Cap [Concrete]	24-42 mm	
Drilling Cap [Concrete]	48 mm	
Drilling Cap [Core bit]	125 mm	
Weight	9.2 kg	
Length x Height	544 x 292 mm	
Vibration Level	9.6 m/s ²	

D25614K

6kg, 45MM SDS-Max Hammer



- 10.5 Joules of impact energy for fast drilling and chipping, even in the hardest concrete.
- E-CLUTCH® system protects the user in bind-up situations by stopping the rotation of the bit.

 • The SHOCKS Active Vibration Control® system
- reduces vibration felt by the user at the handles, compared to rotary hammers without this feature.

Specifications		
Power Input	1350 W	
Frequency	50-60 Hz	
Single Impact Energy (EPTA 05/2009)	10.5 J	
Tool Holder	SDS-Max	
No Load Speed	190-380 min- 1	
No-Load Beats Per Minute	1450-2900 bpm	
Optimum Drilling Capacity [Concrete]	16-32 mm	
Max. Drilling Capacity [Concrete]	45 mm	
Max. Core Drilling Range In Concrete	125 mm	
Weight	7.8 kg	

D25413K

32mm, 3 Mode, SDS-Plus Hammer





- Active vibration control system incorporating a floating rear handle to reduce vibration
- Ideal for drilling large anchor; fixing and through holes in concrete and masonry from 6 to 32 mm in diameter
- · Optimised power to weight ratio good power in light weight package

Specifications		
	Power Input	1000W
	Max. Impact Energy	4.9 J
	No Load Speed	0-820 rpm
	Blows Per Minute	0-4700 bpm
	Optimum Drilling Cap [Concrete]	6-22 mm
	Drilling Cap [Concrete]	32 mm
	Drilling Cap [Core bit/Wood/Metal]	100/32/13 mm
	Weight	4.2 kg
	Length x Height	370 x 250 mm
	Vibration Level	8.2 m/s ²

D25773K

52mm, SDS Max Combi Hammer - With Quick Change Chuck



- · Protects user from the effects of vibration, numbness and tingling in the hands, & without fatigue.
- Tool maintains speed under heavy loads, including in higher PSI concrete, allowing the user to get the job
- Offers more control by adjusting speed of drilling or chipping based on thickness & density of the material.

Specifications		
Power Input	1700W	
Max. Impact Energy	22.7 J	
No Load Speed	145-290 rpm	
Blows Per Minute	1105-2210 bpm	
Optimum Drilling Cap [Concrete]	28-45 mm	
Drilling Cap [Concrete]	52 mm	
Drilling Cap [Core bit]	135 mm	
Weight	10.5 kg	
Length x Height	591 x 292 mm	
Vibration Level	12.4 m/s ²	
Impact Energy (EPTA 05/2009)	19.4J	

D25810K

5kg, SDS-Max Chipping Hammer



- · Ideal for light demolition, surface preparation or chiseling grooves and channel openings in brick.
- · Floating rear handle & Anti-vibration.
- Unique dust sealing protection for high quality & extended tool life.
- Soft rubber grip handles improve user comfort lowering fatigue during extended use
- · Multi-position side handle

/DWA0807-B1

Specifications		
Power Output	1050W	
Max. Impact Energy	8.5 J	
Impact Energy (EPTA 05/2009)	7.1 J	
Blows Per Minute	3150 bpm	
Chisel Positions	18	
Weight	5.6 kg	
Length x Height	462 mm x 263 mm	
Vibration Level	8.5 m/s ²	

D25811K

5kg,17mm, Hex Chipping Hammer



- Ideal for light demolition, surface preparation or chiseling grooves and channel openings in brick.
- · Floating rear handle.
- \bullet Unique dust sealing protection for high quality &
- Soft rubber grip handles improve user comfort lowering fatigue during extended use
- · Multi-position side handle

Specifications		
Power Output	1100W	
Max. Impact Energy	8.5 J	
Impact Energy (EPTA 05/2009)	7.1 J	
Blows Per Minute	3150 bpm	
Chisel Positions	18	
Weight	5.7 kg	
Length x Height	477 x 245 mm	
Vibration Level	8.5 m/s ²	

D25899K

10kg, SDS-Max Demolition Hammer



- · Large hammer mechanism delivers extreme durability and excellent concrete breaking performance
- Ergonomic inline design ensures user comfort during any application
- Compact, streamlined design
- Quick change chisel adjustment allows fast orientation of the chisel through 12 preset positions
 Multi adjustable side handle

Specifications		
Input Power	1500W	
Impact Energy (EPTA 05/2009)	19 J	
Beats Per Minute	2040 bpm	
Chisel Positions	12	
Floating back handle	No	
Vibration Control	No	
Weight	9.9 kg	
Length x Height	650 x 250 mm	
Vibration Level (EN60745)	12.0 m/s2	

D25901K

10kg, SDS-Max Demolition Hammer



- · Powerful and durable 1500 W motor delivers
- outstanding concrete breaking performance
 In line design for better handling and quick change chisel adjustment allows fast orientation of the chisel through 12 preset positions
- Magnesium housings ensure maximum durability and minimum weight

Specifications		
Power Input	1500W	
Max. Impact Energy	20.7 J	
Impact Energy (EPTA 05/2009)	19 J	
Blows Per Minute	1020 - 2040 bpm	
Chisel Positions	12	
Weight	10.5 kg	
Length x Height	690 x 250 mm	
Vibration Level	7.9 m/s ²	

* Recommended Accessory : DT6838-QZ/DWA0805-IN D25951K

12kg, SDS-Max Demolition Hammer



- · Powerful and durable 1600 Watt motor delivers
- I line design for better handling & quick change chisel adjustment allows fast orientation of the chisel through 12 preset positions
- · Magnesium housings ensure maximum durability and minimum weight

Specifications		
Power Output	1600W	
Max. Impact Energy	30.1 J	
Impact Energy (EPTA 05/2009)	24 J	
Blows Per Minute	1621 bpm	
Chisel Positions	12	
Weight	13.6 kg	
Length x Height	750 mm x 250 mm	
Vibration Level	8.8 m/s	

D25961K

16kg, 30mm, Hex Demolition Hammer



- Highest productivity due to an optimum balance of power, impact energy and vibration
- Lowest vibration in the 16kg class ensures the highest
- 50% longer service intervals than the nearest competitor
- · Soft start feature ensures accurate clean breaking without chisel walking

Specifications		
Power Output	1600W	
Max. Impact Energy	38 J	
Impact Energy (EPTA 05/2009)	35 J	
Blows Per Minute	1450 bpm	
Chisel Positions	12	
Weight	16.9 kg	
Length x Height	760 mm x 260 mm	
Vibration Level	6.8 m/s	

D25981K

30kg, 28mm, Hex Demolition Breaker

- Large oversize mechanism delivers extreme durability and excellent breaking performance
- 2100 Watt motor delivers
- outstanding efficiency and durability · Active Vibration Control offers safer, more comfortable use and more
- productivity Suspended Handle System absorbs the rebound and, working with the AVC, delivers the lowest vibration on the market

Specifications	
Power	2100 W
Beats/min.	960 bpm
Impact energy	62 J
Vibrations	4.8m/s ²
Weight	30 kg

* Recommended Accessory : DT6838-QZ/DWA0807-B1 / DWA0805-IN

* Chisel included

* Chisel included

* Stand & Chisel included



D21585

2500W, 3 Speed, Wet Drilling Motor



- · Ideal tool for heavy duty electrical, plumbing, HVAC or general construction applications when drilling into concrete
- Integrated water swivel for core drilling into any material up to 250 mm
- · 3 Mechanical speeds deliver optimum drilling speed
- Overload and thermal protection for life of the tool.

 Mechanical clutch for added user protection
- To be used with D215851 drilling stand

Specifications	
Power Input	2500W
Spindle Thread	1 1/4" Male UNC
No Load Speed	0-500/0-1200/0-2000 rpm
Drilling Capacity [Concrete]	250 mm (wet)
Drilling Capacity [Masonry]	300 mm
Weight	11.2 kg
Length x Height	570 x 160 mm

* Stand D215851 to be ordered separately.

D215851

Wet Drilling Stand



Specifications		
Column Length	995 mm	
Drilling Diameter	250 mm	
with Water Collector		
Drilling Diameter	300 mm	
without Water Collector		
Inclinable	45°	
Weight	7kg	

* Stand D215851 to be ordered separately



DW810

750W, 100mm, Angle Grinder



- 750W, 11000 rpm good power & speed for grinding.
- Sealed toggle switch provides protection from dust & filings extending switch life.
- Tool-free adjustable guard allows easy positioning for left or right handed use.
- Spindle lock for quick and easy disc changes.
- Compact gear case allows use in tight & confined areas.

Specifications	
Power Input	750W
Disc Dia.	100 mm
Switch Type	Toggle
No Load Speed	11000 rpm



M14

1.67 kg

* Side handle not included

Spindle Thread

Lenath x Height

Weight

DW801

850W, 100mm, Angle Grinder



- \bullet Sealed toggle switch provides protection from dust & filings extending switch life.
- Tool-free adjustable guard allows easy positioning for left or right handed use.
- Compact gear case allows use in tight & confined areas.
- · Accessible brushes for easy brush replacement & less downtime.

Specifications	
Power Input	850W
Disc Dia.	100 mm
Switch Type	Toggle
No Load Speed	11000 rpm
Spindle Thread	M10
Weight	1.8 kg
Length x Height	270 x 80 mm



DW802

850W, 100mm, Angle Grinder



- High power and speed for grinding.
- · Sealed toggle switch provides protection from dust & filings extending switch life.
- · Tool-free adjustable guard allows easy positioning for left or right handed use.
- Compact gear case allows use in tight & confined areas.
- Accessible brushes for easy brush replacement & less

Specifications	
Power Input	850W
Disc Dia.	100 mm
Switch Type	Slide
No Load Speed	11000 rpm
Spindle Thread	M10
Weight	1.8 kg
Length x Height	270 x 80 mm



DW803

1000W, 100mm, Angle Grinder



- Sealed toggle switch provides protection from dust & filings extending switch life.
- · Tool-free adjustable guard allows easy positioning for left or right handed use.
- Accessible brushes for easy brush replacement & less downtime.

Specificatio	ns
Power Input	1000W
Disc Dia.	100 mm
Switch Type	Toggle
No Load Speed	12000 rpm
Spindle Thread	M10
Weight	1.8 kg
Length x Height	270 x 80 mm



1010W, 100mm, Angle Grinder



- Non locking paddle switch ensures the grinder switches off automatically when the unit is released.
- Dust ejection system removes majority of debris from the air which passes over the motor.
- Anti-vibration side handle to improve user comfort.
- · Fully leaded stator windings for increased motor

Specifications	
Power Input	1010 W
Disc Dia.	100mm
Switch Type	Slide
No Load Speed	11500 rpm
Spindle Thread	M10
Weight	1.8 kg
Length x Height	285 x 80 mm

DWE4115

950W, 125mm, Angle Grinder



- · Powerful motor with high output which ensures higher working efficiency on applications.
- · Longer load life, longer brush life enhancing the durability of the tool
- Body grip design which ensures easier handling of the tool for the end user

Specifications	
Power Input	950 W
Disc Dia.	125mm
Switch Type	Slide
No Load Speed	12000 rpm
Spindle Thread	M14
Weight	1.8 kg
Length x Height	270 x 80 mm



DWE4119

950W, 125mm, Variable Speed Angle Grinder



- · Excellent speed control module design to control and protect the tool
- Powerful motor with high output through optimized motor design ensuring higher working efficiency
- Longer brush life with lower temperature rise of motor for the rated power enhancing the durability
- Lower weight of the tool in its class for comfortable and effortless usage

	Specifications
Power Input	950 W
Disc Dia.	125mm
Switch Type	Slide
No Load Speed	3000-11000 rpm
Spindle Thread	M14
Weight	1.8 kg
Length x Height	270 x 80 mm



DW824

1000W, 125mm, Angle Grinder



- · Spindle lock for quick wheel changes
- Resin coated field for better abrasion protection and long product life
- Square designed motor for increased performance
- Side slider-switch for improved handling and ergonomics
- · Low profile gear case to work in confined
- · Lock-on switch feature for continuous use

Specifications	
Power Input	1000W
Disc Dia.	125mm
Switch Type	Slide
No Load Speed	10000 rpm
Spindle Thread	M14
Blows Per Minute	0-56000 bpm
Weight	1.8 kg
Length x Height	391 x 150 mm

DWE4215

1200W, 125mm, Angle Grinder



- Dust ejection system removes majority of debris from the air which passes over the motor, preventing abrasion and tracking
- High efficiency motor design improves performance in demanding applications
- Small girth allow comfortable gripping resulting in superior ergonomics

Specifications	
Power Input	1200 W
Disc Dia.	125mm
Switch Type	Slide
No Load Speed	11000 rpm
Spindle Thread	M14
Weight	2.2 kg
Length x Height	285 x 80 mm



DW831

1400W, 125mm, Angle Grinder



- 12.0 Amp AC/DC, 10,000 rpm motor high speed for fast material removal
- High power-to-weight ratio for greater efficiency & reduced user fatigue.
- Adjustable quard can be adjusted to redirect sparks
- External brush caps for easy servicing
- . Sealed ball and roller bearings for extended motor life.

Specifications	
Power Input	1400 W
Disc Dia.	125mm
Switch Type	Trigger
No Load Speed	10000 rpm
Spindle Thread	M14
Weight	3.1 kg
Length x Height	290 x 80 mm



DWE4235

1400W, 125mm, Angle Grinder



- Dust ejection system removes majority of debris from preventing abrasion and tracking
- Soft start reduces movement of the tool
- · New guard design allows guard fitment, adjustment or removal without the use of tools
- Pop off brushes protect the armature from damage
- · Side positioned spindle lock gives greater protection to

Specifications	
Power Input	1400 W
Disc Dia.	125mm
Switch Type	Slide
No Load Speed	11500 rpm
Spindle Thread	M14
Weight	2.1 kg
Length x Height	285 x 80 mm

DWE4347

1700W, 125mm, Brushless Angle Grinder Slide Switch



- No volt release switch prevents the unit from starting unintentionally when locked on.
- Soft start helps in reducing movement of the tool on startup increasing user control.
- E- clutch reduces the max torque reaction transmitted to the operator if the cutting disc jams or if stall, it shuts the tool down.
- · E-braking system allows automatic shutdown of motor and slows wheel to a stop.

Specifications	
Power Input	1700W
Disc Diameter	125 mm
Switch Type	Slide
No Load Speed	2200 - 10500 rpm
Spindle Thread	M14
Over Load Protection	Yes
Weight	2.39 kg
Length x Height	345 x 95 mm

DWE4357

1700W, 125mm, Brushless Angle Grinder Variable Speed



- . No volt release switch prevents the unit from starting unintentionally when locked on.
- Soft start helps in reducing movement of the tool on startup increasing user control.
- E- clutch reduces the max torque reaction transmitted to the operator if the cutting disc jams or if stall, it shuts the tool down.
- · E-braking system allows automatic shutdown of motor and slows wheel to a stop.

1700W
125 mm
Slide
2200 - 10500 rpm
M14
Yes
2.41 kg
345 x 95 mm

DWE4377

1700W, 125mm, Brushless Angle Grinder Rat tail-Variable Speed



- . No volt release switch prevents the unit from starting unintentionally when locked on.
- · Soft start helps in reducing movement of the tool on
- E- clutch reduces the max torque reaction transmitted to the operator if the cutting disc jams or if stall, it shuts the tool down.
- E-braking system allows automatic shutdown of motor and slows wheel to a stop

Specifications	
Power Input	1700W
Disc Diameter	125 mm
Switch Type	Rat Tail
No Load Speed	2200 - 10500 rpm
Spindle Thread	M14
Over Load Protection	Yes
Weight	2.6 kg
Length x Height	475 x 95 mm

DWE493

2200W, 180mm, Angle Grinder



- · Abrasion protected copper motor for best in class durability
- Two position side handle allows the user to optimise handle position to give maximum comfort
- · New Trigger Switch with Lock-on
- Spindle lock for quick wheel changes
- Brush window allows quick brush replacement
- · Includes: Protective Guard, Flange, Spanner.

Specification	s
Power Input	2200W
Disc Diameter	180 mm
Switch Type	Trigger
No Load Speed	8500 rpm
Spindle Thread	M14
Weight	5.1 kg
Length x Height	484 x 112 mm



D28413

2200W, 180mm, Angle Grinder



- Soft start to limit start-up current & reduce kick back
- · Anti vibration side handle.
- · Quick adjustment tool free guard.
- Abrasion protected high power motor for increased motor durability.
- Five position side handle
- · Cut-off brushes to prolong motor life.
- . New Switch with Lock-on

Specifications	
Power Input	2200W
Disc Diameter	180 mm
Switch Type	Paddle
No Load Speed	8500 rpm
Spindle Thread	M14
Weight	4.7 kg
Length x Height	520 x 145 mm



DWE497

2600W, 180mm, Angle Grinder



- · High motor durability & high brush life
- · Optimal body gripping, low weight, low vibration
- 2600W input power suitable for heavy application • Improved quality of armature with birdcage solution
- . 3 holes side handle
- · Stock removal, back gouging, surface grinding, concrete cutting

Specifica	tions
Power Input	2600W
Disc Diameter	180 mm
Switch Type	Trigger
No Load Speed	8500 rpm
Spindle Thread	M14
Weight	5.4 kg
Length x Height	490 x 145 mm



DWE4597

2600W, 180mm, Heavy Duty Angle Grinder





- . E-Clutch® System shuts the tool off when a wheel pinch is
- · Anti-Vibration side handle reduces the users exposure to vibration
- Power-Loss Reset® prevents accidental re-starts following a power disruption when the tool is left "on"
- Power-Off® Advanced Electronic Overload Protection shuts the tool off before it reaches overload or burn-up
 Dust Ejection System™ increases brush life.

Specifications	
Power Input	2600W
Disc Diameter	180 mm
Switch Type	Paddle
No Load Speed	8500 rpm
Spindle Thread	M14
Over Load Protection	Yes
Weight	5.4 kg
Length x Height	490 x 145 mm

DWE492

2200W, 230mm, Angle Grinder



- Abrasion protected copper motor for best in class durability
- Two position side handle allows the user to optimise handle position to give maximum comfort
- New Trigger Switch with Lock-on
- · Spindle lock for quick wheel changes
- · Brush window allows quick brush replacement
- Includes: Protective Guard, Flange, Spanner.

Specifications	
Power Input	2200W
Disc Diameter	230 mm
Switch Type	Trigger
No Load Speed	6600 rpm
Spindle Thread	M14
Weight	5.2 kg
Length x Height	490 x 151 mm



CHOP SAWS

DWE496

2600W, 230mm, Angle Grinder



- . High motor durability & high brush life
- · Optimal body gripping, low weight, low vibration 2600W input power suitable for heavy application
- Improved quality of armature with birdcage solution
- · 3 holes side handle
- · Stock removal, back gouging, surface grinding, concrete cutting

Specifications		
	Power Input	2600W
	Disc Diameter	230 mm
	Switch Type	Trigger
	No Load Speed	8500 rpm
	Spindle Thread	M14
	Weight	5.4 kg
	Length x Height	490 x 145 mm



DWE4579





- . E-Clutch® System shuts the tool off when a wheel pinch is detected
- · Anti-Vibration side handle reduces the users exposure to vibration.
- Power-Loss Reset® prevents accidental re-starts following a power disruption when the tool is left "on" Power-Off® Advanced Electronic Overload Protection shuts the
- tool off before it reaches overload or burn-up
 Dust Ejection System™ increases brush life.

Specifications		
Power Input	2600W	
Disc Diameter	230 mm	
Switch Type	Trigger	
No Load Speed	8500 rpm	
Spindle Thread	M14	
Overload Protection		
Weight	5.4 kg	
Length x Height	520 x 151 mm	



D28730

355mm, Industrial Chop Saw



- * Wheel Inside
- · Accessible Brushes to facilitate easy replacement.
- · Aluminium Arm Light in Weight vet robust.
- New Designed Handle and Crank Handle with Quick Lock feature on the spindle.

Specifications		
Power		2300 W
Speed		4000 rpm
Wheel Dia.		355mm
Capacity in mm: @	90°	45°
Square	120x120	102x102
Rectangle	115x130	110x102
Right Angle	135x135	110x110
Round	130	115
Weight		16.5 kg



* Recommended Accessory : DW8500/DWA80 / DWA8011S

DWE4887N

450W, Die Grinder



- 450W, 25,000 rpm motor provides high power and speed for all 38mm grinding applications
- · Convenient paddle switch for easy gripping
- · Lock-off switch prevents accidental start-up.

PORTABLE

TOOLS

- Precision 6mm collet securely holds all proper accessories
- · Paddle switch with no lock

Specifications		
Power Input	450W	
Collet Size	6 mm	
Switch Type	Paddle	
No Load Speed	25000 rpm	
Max. Wheel Diameter	38 mm	
Spindle Thread	M15	
Weight	1.6 kg	
Length	356 mm	
No Load Speed Max. Wheel Diameter Spindle Thread Weight	25000 rpn 38 mn M1! 1.6 kp	

WOOD WORKING

DW871 355mm, Premium Chop Saw

- Ergonomically designed D-handle provides more comfortable hand position, reducing fatigue and increasing productivity
- The solid steel base allows
- users to weld iigs or stops directly to the base · Heavy-duty lock down pin allows users to lock the head of the saw in the carrying position without the use of a chain
- Heavy-duty compression spring provides smooth movement and greater durability than torsion springs

Specifications		
Power		2200 W
Speed		3800 rpm
Wheel Dia.		185mm
Capacity in mm: @	90°	45°
Square	120x105	79x79
Rectangle	72x230	79x123
Right Angle	92x92	56x56
Round	130	79
Weight		18 kg
Length x Height		520 x 435 mm



* Recommended Accessory : DW8500 / DWA8011R / DWA80115

DWE4997

1300W, Brushless Variable Speed Die Grinder



- · Brushless motor for long motor life and no brush changes
- · Spindle lock button for quick accessory change
- Precision 1/4" collet with 1/8" reducing sleeve for gripping strength and allows user to operate both 1/4' and 1/8" shaft accessories
- · AC/DC capacity works off welding machines and generators for productivity and versatility

Specifications		
Power Input	1300 W	
No Load Speed	6,200 -25,000 rpm	
Maximum Wheel Diameter	50 mm	
Collet Size	6 mm	
Weight	2.4 kg	

D28870



- * Wheel Inside
- · Quick, accurate crosscuts are easy to execute
- · Powerful, Easy-to-Handle Design for Versatility.
- · Convenient Features for Accurate Cuts
- Quick, Tool-Free Wheel Changes and Easy Transport.

Specifications		
Power		2200 W
Speed		3800 rpm
Wheel Dia.		355mm
Capacity in mm: @	90°	45°
Square	120x120	105x105
Rectangle	100x120	100x140
Right Angle	140x140	120x120
Round	130	113
Weight		18 kg
Length x Height		520 x 435 mm



Recommended Accessory: DW8500 / DWA8011R DWA8011S

DWP849X

1250W, 150/180mm, Sander & Polisher



- · Rubber overmoulded gearcase allows the user to grip the gearcase for greater comfort.
- Variable speed trigger allows the user to control the speed of the unit by adjusting the force applied to the switch.
- · Large variable speed dial allows the user to easily change their speed to suit specific applications.
- Replaceable wool ingestion shields prevent wool from being sucked into the unit and blocking the tool.

Specifications		
	Power Input	1250W
	No Load Speed	0-600/0-3500 rpm
	Max. Backing Pad Dia.	230 mm
	Recommended Pad Dia.	150 - 180 mm
	Spindle Thread	M14
	Weight	3.0 kg
	Length x Height	480 x 135 mm

DWE4884

450W, 6mm, Die Grinder with Slider lock-on



- Long nose with rubber grip improves access, comfort and control
- · Anti-lock collet ensures that all attachements are easily removeable once the nut is loosened
- Powerful 450W motor allows maximum performance
- in demanding applications Ergonomic, lock-on-slide switch for maximum flexibility
- · Cut-off brushes to prolong motor life

Specifications		
Power Input	450W	
Collet Size	6 mm	
Switch Type	Slide	
No Load Speed	25000 rpm	
Max. Wheel Diameter	38 mm	
Spindle Thread	M15	
Weight	1.6 kg	
Length	356 mm	

DW752R

373W, 152mm, Bench Grinder



- Powerful engine provides maximum power and torque for a variety of uses
- 152mm wheel with coarse and medium grain for any type of Metallic support and precision machinery allows parts worked on to be held for greater control
- Adjustable eye protection protects the user from sparks or fragments

Specifications		
Power Input	373W	
No Load Speed	2950 rpm	
Wheel Dia.	150 mm	
Wheel Thickness	15-17 mm	
Bore Dia.	12.7-12.9 mm	
Grinder Wheel Speed	35 m/s	
Weight	13.8 kg	
Length x Height	310 x 215 mm	

^{* 152}mm coarse/medium grain wheel included

D26676

550W, 82mm, Width, Portable Plane



- · Light weight and perfect balance make this planer ideal for single handed use in awkward applications
- · 296mm machined aluminium shoe offers finer finish and less vibration
- Tall profile and large size depth adjustment knob offers easier and more precise depth adjustment 0.1mm per graduation
- Finger rest handle design offers better balance and less

fatigue for long hour use		
Specifications		
Power Input	550W	
No Load Speed	17000 rpm	
Max. Depth of Cut	1.5 mm	
Rebating Depth	10 mm	
Planer Width	82 mm	
Shoe Length	309 mm	
Drum Dia.	54 mm	
Weight	2.72 kg	
Length x Height	290 X 180 mm	

DW733

1800W, Thickness Planer



- Light weight and perfect balance make this planer ideal for single handed use in awkward applications
- 296mm machined aluminium shoe offers finer finish and less vibration
- Tall profile and large size depth adjustment knob offers easier and more precise depth adjustment 0.1mm per graduation
- Finger rest handle design offers better balance and less fatigue for long hour use

Specifications		
Power Input	1800W	
No Load Speed	10000 rpm	
Max. Capacity	64 - 315 mm (W)	
Max. Depth of Cut	3.2 mm	
Max. Planing Depth	2 mm	
Max. Thickness Capacity)	152 mm (H)	
Feed Rate	8 m/min	
Weight	33.6 kg	
Length x Height	520 x 445 mm	

DW745

1850W, 250mm, Table Saw





- . 20 in. of rip easily cuts a variety of larger shelving and trim materials
- · Rack and pinion fence rails make fence adjustments fast, smooth, and accurate
- · Telescoping fence rails
- Metal roll cage base offers greater durability than nlastic bases
- Dust port allows for 2-1/2 in. vacuum hook up and minimizes clean up

Specifications		
Power Input	1850W	
Blade Speed	3800 rpm	
Blade Diameter	250 mm	
Blade Bore Diameter	25.4 mm	
Bevel Capacity	-3 to 480	
Max. Ripping Capacity [R/L]	610 mm/315 mm	
Max. Depth of cut at 90°/45°	77/ 55 mm	
Table Size	630 x 570 mm	
Depth	742 mm	
Weight	22.0 kg	
Length x Height	577 x 425 mm	



SANDERS



DWE6411

1/4" Sheet, Palm Grip Sander



- 230 W motor sands at 14,000 orbits per minute, providing a superior finish
- Hook & loop platen allows faster paper change, better dust extraction and increase sanding efficiency
- Textured antislip top and body grip provides ultimate comfort and control during prolonged use
- · Dust sealed switch for increased durability

opecilications	
Power Input	280W
Orbits Per Minute	14000 opm
Orbit Size	1.6 mm
Paper Size	140 x 115 mm
Pad Size	108 x 115 mm
Weight	1.28 kg
Length x Height	160 x 135 mm

DWE6421

125mm, Single Speed, Random Orbit Sander



- · Low vibration allowing for extended usage without fatigue
- Built in dust extraction port allowing direct connection to dust extractor, or **DEWALT** AirLock system
- Textured anti-slip top and body grip provides ultimate comfort & control during use
- Hook and loop paper for consistent adhesion & fast changing

Specifications		
Power	280 W	
Orbit/min.	12000 opm	
Dust Sealed Switch	Yes	
Dust Collection	Yes	
Tool Height	140mm	
Weight	1.3 kg	
Length x Height		

ROUTERS

D26200

900W, 8mm, Compact Router



- Full wave electronic speed control with feedback ensures the selected speed is maintained under any load of timber eleminium and plantice.
- load of timber, aluminium and plastics
 Variable speed control 16000 to 27000
- Large 100mm D-Base design to allow the user max.
- Dual LED lights increase visibility around the router bit router bit changes

Specifications	
Power Input	900W
No Load Speed	16000-27000 rpm
Variable Speed	Yes
Collet Size	6-8 mm (or 1/4")
Plunge Stroke/Movement	55 mm
Max. Cutter Dia.	30 mm
Weight	1.9 kg
Length x Height	120 x 200 mm

D26203

900W, 8mm, Variable Speed Plunge Router



- Full wave electronic speed control with feedback ensures the selected speed is maintained under any of timber, aluminium and plastics
- Variable speed control 16000 to 27000
- Compact, light weight design for ease & user comfort
- Aluminium motor housing can be transitioned quickly to increasing versatility of machine

Specifications		
Power Input	900W	
No Load Speed	16000-27000 rpm	
Variable Speed	Yes	
Collet Size	6-8 mm (or 1/4")	
Plunge Stroke/Movement	55 mm	
Max. Cutter Dia.	30 mm	
Weight	2.9 kg	
Length x Height	110 x 270 mm	





D26411

1800W, Standard Heat Gun



- Durable design with added protection for the heating element
- Light weight ergonomics and compact design for increased comfort and application use
- Two air flows to maximize control in most applications
- Large stable support stand to ensure safety in stationary applications
- Two cone attachments as standard to increase the users versatility for specific applications

Specifications				
Power Input	1800W			
Operating Temp [Setting 1]	50 - 400 °C			
Operating Temp [Setting 2]	250 / 450 l/min			
Weight	0.80 kg			
Length x Height	253 x 210 mm			

D26414

LCD Display, Heat Gun



- Durable hot air gun for Professional applications.
- Excellent temperature control and memory setting for consistent temperature requirements.
- 2000 Watt power with optimised cooling
- Large stable support stand to ensure safety in stationary applications
- Two cone attachments as standard to increase the users versatility for specific applications

Specifications				
Power Input	2000W			
Operating Temp [Setting 1]	50 - 600 °C			
Operating Temp [Setting 2]	650 l/min			
Weight	0.85 kg			
Length x Height	265 x 210 mm			

DWB800

800W, Variable Speed Blower



- · Best in class motor power.
- Variable Speed.
- · Highest Air Flow in this category.

Specifica	ations
Power Input	800W
Speed	0 - 16000 rpm
Air Volume	4.5 m3/min
Suction	2.5 m3/min
Weight	1.8 kg



DWE561A

1200W, 184mm, Circular Saw



- . Lightweight and easy to use with 65mm depth of cut.
- · Powerful motor gives increased cutting performance, & the cutaway inner guard gives improved line of sight to cutting line
- Integrated dust blower, which clears dust & debris from the cut line, leading to a clean cut and dust free work environment

Specifications				
Power Input	1200W			
No Load Speed	5500 rpm			
Blade Dia.	184 mm			
Blade Bore Dia.	20 mm			
Bevel Capacity	48 °			
Max. Depth of Cut at	90° 65 mm			
Max. Depth of Cut at	45° 42 mm			
Weight	3.6 kg			
Length x Height	286 x 226 mm			

increased versatility

* Blades Included * Recommended Accessory : DT4062-B1 / DW03760-IN

DWE305PK

1100W, Variable Speed Reciprocating Saw



. 1100 Watt motor designed for heavy duty applications

Lever-action keyless blade clamp for quick and easy blade changing Ideal for plumbers, electricians, heating, HVAC, &

4 position blade clamp allows for flush cutting &

- · Quick and easy patented keyless blade change
- Patented anti-vibration counterbalance mechanism & rubber grip provide smooth operation

system accepts T- shank blades

MITRE SAW

DW331K

701W, Top Handle Jigsaw

· 4-position pendulum action controls the aggressiveness or smoothness of cuts

Specifications				
Power Input	701W			
No Load Stroke Rate	0-3100 spm			
Stroke Length	26 mm			
Bevel Capacity	45 °			
Depth of Cut (Wood/Steel)	130/12 mm			
Depth of Cut (Non Ferrous Metal)	30 mm			
Keyless Blade Change	Yes			
Weight	2.6 kg			
Length x Height	250 x 210 mm			

Specifications 1100W Power Input No Load Stroke Rate 0-2800 spm Stroke Length 29 mm Cutting Capacity [Wood] 280 mm Cutting Capacity [Steel Sections & Pipes] 100 mm Cutting Capacity [PVC] 130 mm Weight 3.5 kg 435 x 178 mm Length x Height

DW714

1650W, 254mm, Compound Mitre Saw

- · Compact mitre saw ideal for aluminium window fitters, drywall & wood working
- · Horizontal D-handle Design for Comfortable & Fatigue-
- free Operation Scale on the Fence offer Better Operation
- Cam Action Mitre Lock Function makes Mitre setting faster & easier allowing the user to quickly adjust angles between 0° - 50° left & 0° - 60° right

Specifications	
Power Input	1650W
Blade Speed	4600 rpm
Blade Diameter	250 mm
Blade Bore Dia.	25.4mm
Bevel Capacity.	48/0 °
Mitre Capacity [R/L]	52/47 °
Cutting Cap at 90°/90° (W x H)	130 x 68 mm
Cutting Cap at 90°/45° (W x H)	130 x 40 mm
Cutting Cap at 45°/90° (W x H)	91 x 68 mm
Cutting Cap at 45°/45°	91 x 40 mm
Depth of Cut [Saws]	89 mm
Weight	13.1 kg
Length x Height	600 x 425 mm

* 80T AI TCT Blade, Vertical Clamp & Ext. wings included

DWE560

1350W, 184mm, Circular Saw



- Compact, Lightweight, Easy to use circular saw with 65mm depth of cut
- · High power 1350W motor gives increased cutting performance
- Cutaway inner guard gives improved line of sight to cutting line
- . Dust blower clears dust and debris from cut line

Specifications				
Power Input	1350W			
No Load Speed	5500 rpm			
Blade Dia.	184 mm			
Blade Bore Dia.	16 mm			
Bevel Capacity	48 °			
Max. Depth of Cut at	65 mm			
Max. Depth of Cut at	42 mm			
Weight	3.7 kg			
Length x Height	286 x 226 mm			

- * Blades Included * Recommended Accessory : DT4062-B1 / DW03760-IN



DWS715

1600W, 305mm, Single Bevel Mitre Saw

Tall sliding fence supports crown molding up to 5-1/4"

4 Hardened Steel Bevel Stops at 0°, 33.9°, 45° and 48°

1600W

4000 rpm

305 mm

25.4 mm

48/-3°

50/50°

203 x 72 mm

203 x 47 mm

142 x 72 mm

142 x 47 mm

770 x 396 mm

99 mm

19 kg

nested & base molding up to 6-1/2" vertically.

· Lightweight, built-in carrying handle for portability.

delivers versatility at most common bevel angles. Specifications

•15 Amp motor, 4000 rpm extended

positive stops improves productivity.

· Adjustable stainless steel miter

power & durability.

detent plate with 11

Power Input

Blade Speed

Blade Diameter

Blade Bore Dia

Bevel Capacity

Mitre Capacity [R/L]

Cutting Cap at 45°/45°

Depth of Cut [Saws]

Length x Height

Weight

Cutting Cap at 90°/90° (W x H)

Cutting Cap at 90°/45° (W x H)

Cutting Cap at 45°/90° (W x H)

DW349K

500W, Top Handle Jigsaw



- · Quick and easy patented keyless blade change system.
- · 3-position pendulum action controls the aggressiveness or smoothness of cuts.
- Lock-on button.
- · Protective Guard.

Specifications				
Power Input	500W			
No Load Stroke Rate	800-3100 spm			
Stroke Length	20 mm			
Bevel Capacity	45 °			
Depth of Cut (Wood/Steel)	85/10mm			
Depth of Cut (Non Ferrous Metal)	20 mm			
Keyless Blade Change	Yes			
Weight	2.7 kg			
Length x Height	230 x 200 mm			

DWE397

1700W, 430mm Alligator Saw




- Ideal for cutting ACC blocks
- Powerful motor to meet all application needs
- Two long life and durable saw blades running in opposite directions so the material will not move while
- Lock off switch
- Quick and easy blade changing system with onboard tool for less downtime

Specifications				
Power Input	1700W			
No Load Stroke Rate	3000 spm			
Stroke Length	40 mm			
Blade Length	430 mm			
Blade Stop	0.2s			
Weight	5.5 kg			
Length x Height	918 x 219 mm			

* Recommended Accessory : DT2974-QZ / DT2974-QZ / DT2976-QZ / DT2978-QZ / DT2979-QZ

DWS780

1675W, 305mm, Variable Speed Slide Mitre Saw



- indication for better accuracy & visibility Exclusive back fence design cuts up to 2x16" wood at 90° & 2x12" at 45°
- Compact, lightweight design allows for easy transport & storage
- . Dual horizontal steel rails with innovative clamping mechanism
- Adjustable stainless steel miter detent plate with 10 positive stops.

•	Innovative gearbox ar	nd	belt-drive	design	increases	vertical
	cutting capacity					

outling oupdoily	
Specifications	
Power Input	1675W
Blade Speed	1900 - 3800 rpm
Blade Dia.	305 mm
Blade Bore Dia.	30 mm
Bevel Capacity	49 °
Mitre Capacity [R/L]	60 / 50 °
Cutting Capacity at 90°/90° (W x H)	345 x 76 mm
Cutting Capacity at 90°/45° (W x H)	244 x 76 mm
Cutting Capacity at 45°/90° (W x H)	268 x 63 mm
Max. Cutting Capacity at 45°/45°	212 x 76 mm
Max. Depth of Cut [Saws]	170 mm
Weight	24.8 kg
Length x Height	770 x 396 mm

* Recommended Accessory: DW03245-IN

* Recommended Accessory: DW03245-IN



DWX723

Heavy Duty Miter Saw Stand



- The DWX723 Heavy-Duty Miter Saw Stand is designed to work with all brands of miter saws.

 • Lightweight aluminum construction (16kg.) allows for easy
- transport and leg lock levers allow quick set up.
 5-1/2 ft beam extends to support up to 16 ft. of material and up to 225kg.

Specifications				
Extended Tool Height	813 mm			
Extended Tool Width	3810 mm			
Folded Tool Height	152 mm			
Folded Tool Width	1828 mm			
Shipping Weight	23 kg			
Weight	16 kg			

* Stand Only

DW876

1000W, 200mm, 2 Speed, Bandsaw



- Fitted with high quality precision blade, designed to stay sharp for up to 10 times longer.
- 500 x 500 mm aluminum extruded
- table provides a large support area. 310 mm throat and 200 mm depth capacity for large workshop.
- Micro switch in door to prevent
- accidental starting while open. 100 mm dust extraction port.
- Two speed control.
- · Powerful induction motor for long maintenance free life and low noise.

Specifications	3
Power Input	1000W
Cutting Speed	380-880 m/min
Cutting Height	200 mm
Cutting Width	310 mm
Table Size	500 x 500 mm
Blade Length	2215 mm
Weight	54.0 kg
Length x Height	770 x 1590 mm

TILE CUTTER

DW862


1270W,110mm, Tile Saw



- Tile Saw for Cutting Marble Granite and other porcelain stones.
- Target applications are mainly for floor work, can be used with wet kit for wet operation to ensure longer life of the Cutting Blade.
- · No bevel function.
- · Wet / Dry Lock ON switch.

Specifications	
Power Input	1270W
Blade Dia.	110 mm
Blade Bore Dia.	20 mm
No Load Speed	13500 rpm
Depth of Cut at 90°	34 mm
Weight	3.0 kg
Length x Height mm	252 x 166 mm

DUST EXTRACTION SYSTEM



DWV901L

1400W, 30L, Featured Dust Extractor, L-Class



- · L Classified to meet EU legislation
- · Innovative dual filter cleaning system maintains performance during tough construction
- A filter is automatically cleaned every 30 seconds · Wet and dry pick up
- Built-in power take off socket
- · Automatic start and stop control

Specifications	
1400W	
4080 l/min	
30L	
17.5L	
L Class (99.9% dust >1 mg/m ³)	
4.1m / ø35 mm	
Yes (Max. 2200W)	
9.5 kg	
500 mm	

DWV902M

1400W, 38L, Construction Dust Extractor, M-Class





- . M Classified to meet EU legislation
- Innovative dual filter cleaning system
- A filter is automatically cleaned every 30 seconds
- Wet and dry pick up with variable suction control allows for the reduction of suction power if required
- · Audible alarm alerts user if a drop in performance
- · Automatic start and stop control when the power tool is operated.

Specifications	
Power Input	1400W
Max. Airflow	4080 l/min
Capacity	38L
Wet Capacity	18.4L
Vacuum Class	M CLASS (99.9% dust $>$ 0.1 mg/m ³)
Hose Length / Dia.	4m / ø35 mm
Built-In Power Socket	Yes (Max. 2200W)
Weight	15 kg
Height	695 mm

* 4m x 32mm extraction hose, 35mm AirLock adapter Stepped Rubber AirLock adapter, Dust bag Included



D25301D

Dust Extraction System For SDS-Plus Hammers



- . Ideal for dust free drilling up to 16 mm in dia.
- · Quick-fit system for easy tool free assembly and release · Tough and versatile, light weight to minimize user fatigue
- · Side handle adaptor for increased compatibility

Specifications

Product Fitment	All SDS-Plus Hammers
Collar Dia.	43 mm /54 mm
Max. Bit Dia.	16 mm
Max. Bit Length	224 mm
Max. Drilling Depth	Depth 150 mm
Weight	1.2 kg

D25304DH

On Board Dust Extractor For SDS-Plus® Hammers



- · High quality washable HEPA filter capable
- . Deep drilling up to 180mm while maintaining a clean
- Compact design extremely tough and versatile and low weight offer excellent comfort and balance

Specifications

Product Fitment	D25333K / D25334K /
	DCH333 / DCH334
Drilling Capacity	26 mm
Drilling Depth	180 mm
Weight	1.4 kg
Length v Height	440 x 296 mm

DWH050K

Dust Extraction System-Drilling & Hole Cleaning





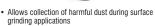
- Ideal for dust free drilling up to 52mm in diameter
- and unlimited depth · Compatible with all professional dust extractors
- · Durable rubber seal allows for adhesion to most masonry surfaces
- · Interchangeable drilling heads for optimum dust
- · Flexible hose allows for 360 degree vertical and

Specifications		
Product Fitment	All Cordless SDS-Plus &	
	SDS-Max. Hammers	
Nose Sizes	0-38 mm / 38-52 mm	
Cleaning Nozzles	2 included	
Weight	0.6 kg	
Length x Height	361 x 57 mm	

DWE46150

125mm, Surface Grinding Shroud





- Attaches directly to 125mm DEWALT Grinders with keyless clamp
- · Sliding section allows access to corners and surfacing
- AIRLOCK Compatible for quick, locking attachment to vac hose

Specifications		
Product Fitment	All 115 / 125 mm Grinders	
Max. Disc Dia.	125 mm	
Accessories Accepted	Diamond Cups	
Weight	0.3 kg	



Notes	



Notes	





POWER OF CORDED FREEDOMOF CORDLESS

WHAT IS XR FLEX VOLT?

XR FLEX VOLT is a range of 54V power tools that offer runtime and performance which has never been seen before – for the first time, professional users can reliably undertake heavy-duty construction applications without the need for mains power.

This innovation means that for the first time, you can have 54V power across a whole range of tools without the inconvenience of a cable. DEWALT XR FLEX VOLT is the only battery on the market that can switch from 54V to 18V, making it backward-compatible with your existing XR powertools.



CORDLESS WITHOUT COMPROMISE

Traditionally, when compared with corded power tools, even the most efficient cordless system required a compromise between increased portability and reduced power.

DEWALT has unlocked the true potential of cordless technology to deliver a growing range of tools that require zero compromise. All the power of corded tools, with the freedom of cordless.

XR FLEX VOLT is a range of 54V power tools that offer runtime and performance that has never been seen before – for the first time, professional user can reliably undertake heavy-duty construction applications without the need for mains power.







1. VAST SERVICE NETWORK

STANLEY BLACK & DECKER has both Exclusive and Authorized Service Centers (ASC) across the country. There are 7 Exclusive Service Centers and 264 Authorized Service Centers spread across all parts of India. All these centers are equipped to provide be in-class service with well-trained manpower. The quality of service centers & competency of the service persons are audited every quarter and this ensures robust service quality.

2. EXCLUSIVE SERVICE CENTERS

The Exclusive Service Centers are located at major cities across the country. These exclusive centers are specially designed to cater to the needs of industrial customers and end users. These Exclusive Service Centers are located in below cities

- Cochin
- Chennai
- Ahmedabad
- Bhubaneshwar V

3. TOOL PICK UP SERVICE

Exclusive Service Centers has the facility of catering End Users with Tool Pick up and Drop facility.

4. SERVICE CRM

STANLEY BLACK & DECKER is always ahead in understanding customer's needs and comes out with innovative solutions. As part of this improvement STANLEY BLACK & DECKER launched the Service CRM which enables to track every service complaints logged in the system by all the Authorized Service Centers and monitored at centralized location ensuring aster resolution

5. FREE SERVICE CAMPS

Stanley Black & Decker conducts regular free service camps to enable end users to get minor tool repairs maintenance done free of charge. Also they get the benefit of some special discount on spare parts.

6. SERVICE TRAINING

Stanley Black & Decker knows the importance of equipping all end users with the knowledge of proper tool usage & minor repairs.

For this Stanley Black & Decker conducts Free Servic & Product Usage Training programs at different EU site from time to time.

7. SPARE AVAILABILITY

ley Black & Decker uses scientific approach to erstand the spare part requirement of each and e ce location and maintains all essential spa required stock levels, at every Service Center

8. CUSTOMER CARE CENTER

STANLEY BLACK & DECKER has in house customercare-centers which operates 6days week. This enables prompt customer support and regular engagement with end users to understand their needs and provide

CUSTOMER CARE CENTER 1860 425 1111



2 YEARS WARRANTY

Bangalore

Pune

Delhi

If your DEWALT product becomes defective due to manufacturing issue during warranty period, DEWALT will replace the defective component free of charge, provided that

- Product has not been misused or damaged
- The product has been subject to fair wear & tear
- Repair have not been attempted by unauthorized person
- Warranty Card proof or proof of purchase is mandatory
- Regular consumables and Wear & Tear parts are not covered
- Failure due to wrong application / improper power supply / failure due to usage of spurious spare parts or accessories
- Consumable parts like carbon brushes & switches are not covered under warranty. Wear & tear parts like armature & field will have only one time free replacement during the warranty period.

ALWAYS USE



GENUINE SPARES ONLY

To find the nearest Authorised Service Center in your area, please visit our website as mentioned below.

* Terms & Conditions Apply.

STANLEY BLACK & DECKER INDIA PVT,LTD

28 Akemps, 3rd Main, 1st Cross, Ashwini Layout, Koramangala, Intermediate Ring Road, Ban alore - 560 047

T: +91 80 6791 9900 • F: +91 80 6660 8828 **E:** sbd-customercommunications@sbdinc.com

Service Helpline No.18604251111

www.DEWALT.co.in

STANLEY.

DEWALT

BLACK+DECKER







